

# World Confederation for Physical Therapy

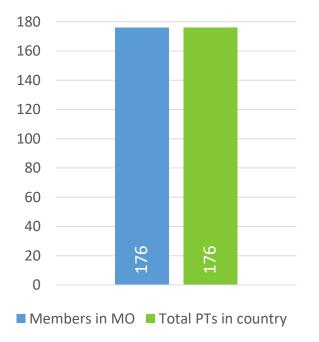
# MONGOLIA

# WCPT COUNTRY PROFILE 2019

#### **MONGOLIA | NUMBERS**

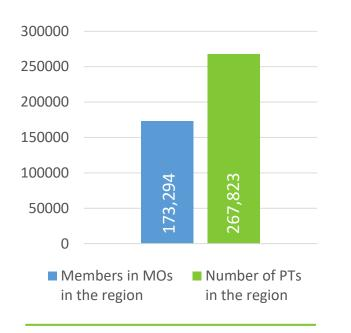


#### **Physical therapists** in the country



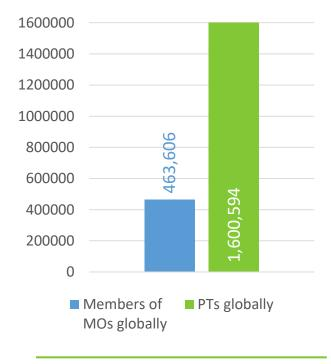
100% of PTs in the country are members of the Mongolian **Physical Therapy Association** 

#### **Physical therapists** in the AWP Region of **WCPT**



65% of PTs in the region are members of a WCPT member organisation

#### **Physical therapists** in the world

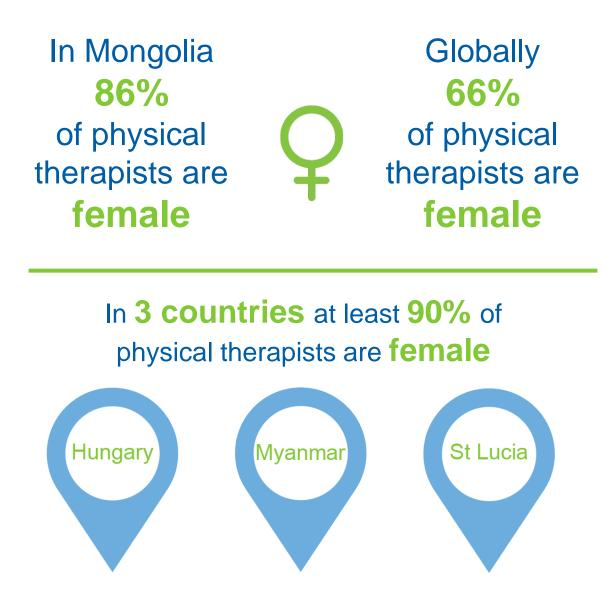


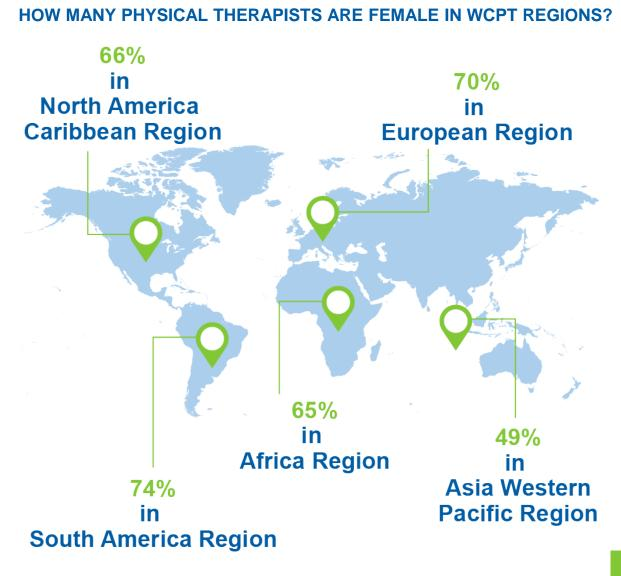
29% of PTs in the world are members of a WCPT member organisation

The data in this report is based on responses to annual surveys sent to WCPT's member organisations. In 2019 the annual survey was sent to 120 member organisations and 105 responded. Some data has been collated from other sources available to WCPT.

# MONGOLIA | GENDER







	World Confederation for Physical Therapy
١	for Physical Therapy

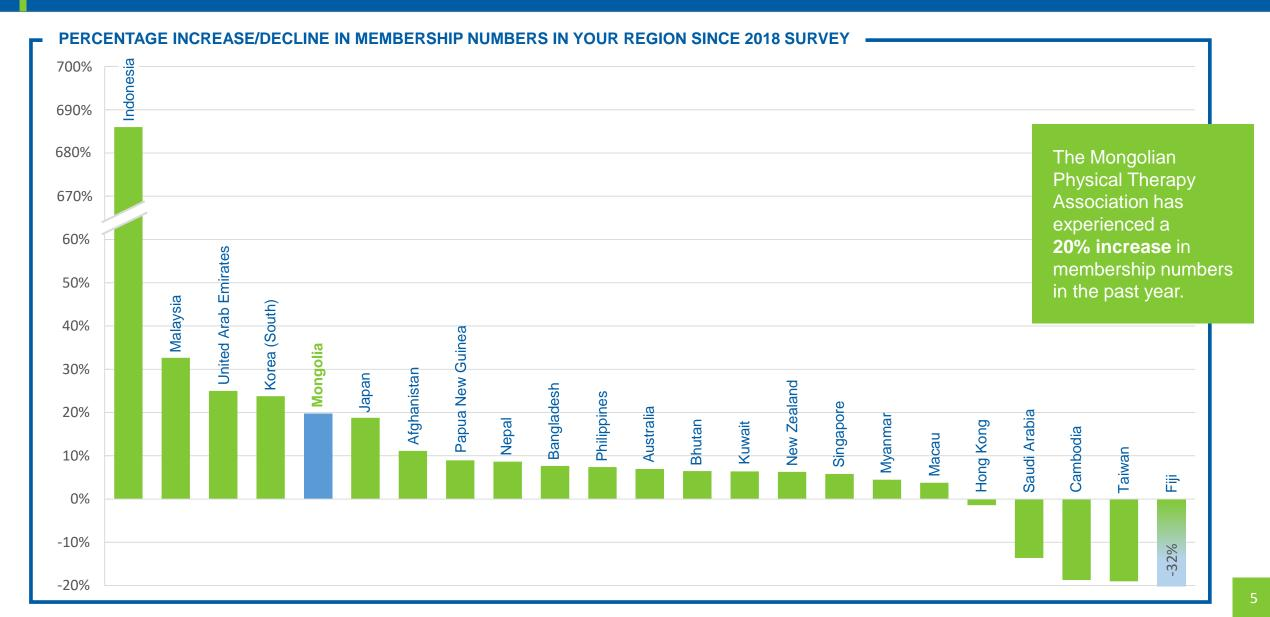
Country	Number of members	Number of physical therapists
Japan	99,240	132,000
Korea (South)	24,872	38,015
Australia	19,135	33,792
Indonesia	13,337	13,337
Philippines	5,327	14,610
New Zealand	3,626	5,422
Malaysia	1,300	2,326
Hong Kong	1,049	3,447
Bangladesh	900	2,135
Taiwan	881	6,851
Myanmar	842	600
Kuwait	500	1,500

Country	Number of members	Number of physical therapists						
Nepal	402	2,000						
Saudi Arabia	380	5,000						
Singapore	364	1,967						
Afghanistan	300	1,100						
United Arab Emirates	250	2,866						
Mongolia	176	176						
Macau	138	145						
Cambodia	126	326						
Papua New Guinea	73	72						
Fiji	43	96						
Bhutan	33	40						

The Mongolian Physical Therapy Association is the **sixth smallest** member organisation in the Asia Western Pacific Region of WCPT.

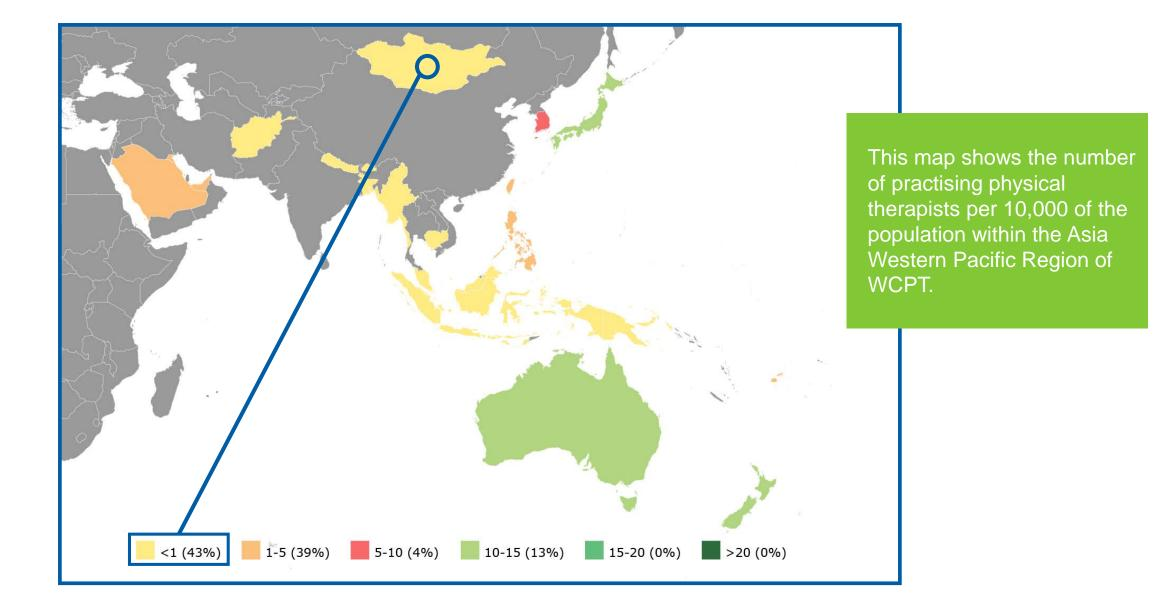
# **MONGOLIA | MEMBERSHIP CHANGE**





#### ASIA WESTERN PACIFIC | IN YOUR REGION

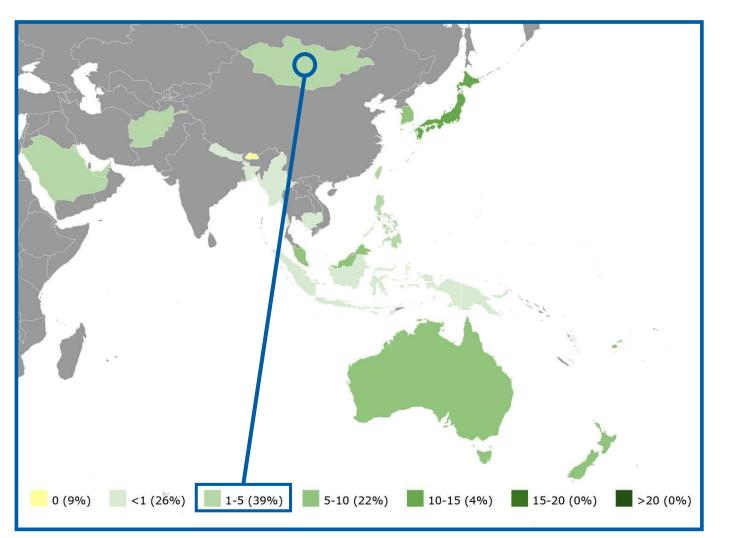




# **MONGOLIA | ENTRY-LEVEL PROGRAMMES**



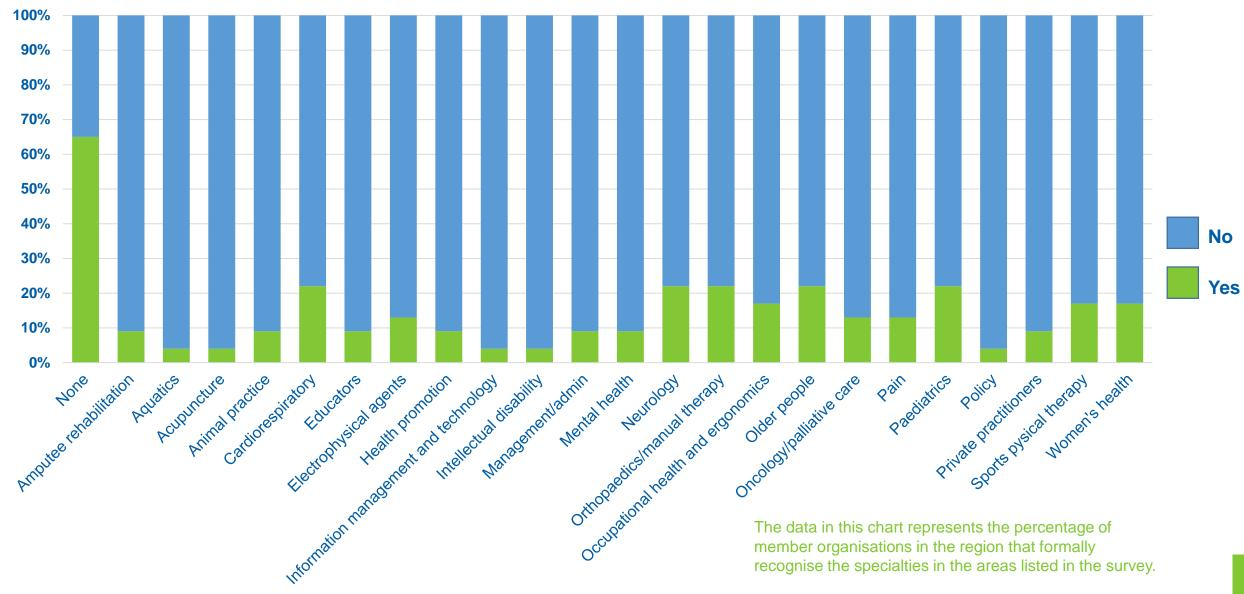
#### **ENTRY-LEVEL EDUCATION PROGRAMMES PER 5,000,000 POPULATION**



**1.6** entry-level education programmes in your country per 5 million population

**3** is the **average** number of entry-level education programmes per 5 million population in the **Asia Western Pacific Region of WCPT** 

#### **ASIA WESTERN PACIFIC | SPECIALISATION IN THE REGION**



member organisations in the region that formally recognise the specialties in the areas listed in the survey.

**World Confederation** 

for Physical Therapy

### ASIA WESTERN PACIFIC | FUNDING IN YOUR REGION



How is physical therapy funded in your region?	Afghanistan	Australia	Bangladesh	Bhutan	Cambodia	Fiji	Hong Kong	Indonesia	Japan	Korea (South)	Kuwait	Macau	Malaysia	Mongolia	Myanmar	Nepal	New Zealand	Papua New Guinea	Philippines	Saudi Arabia	Singapore	Taiwan	United Arab Emirates
Personal out of pocket payments																							
Private or voluntary insurance premiums																							
Public tax funded system																							
Compulsory insurance premiums																							
Other																							

**Private** 

**Public** 

Both

The data in this chart represents how physical therapy is funded in your region, for both public and private health sectors

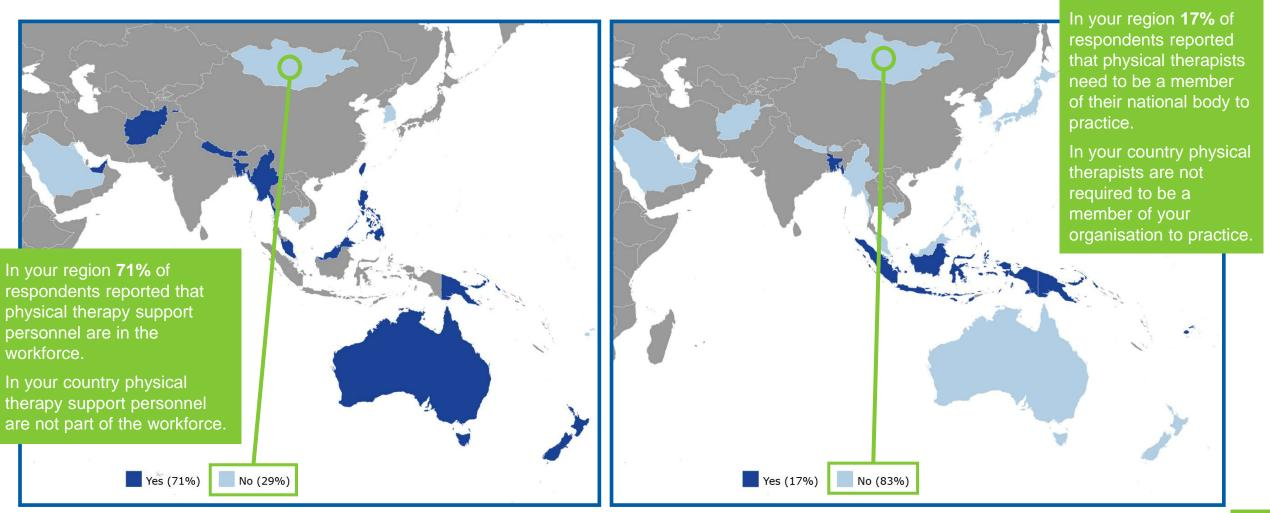
Neither

# **MONGOLIA | PRACTICE IN YOUR REGION**



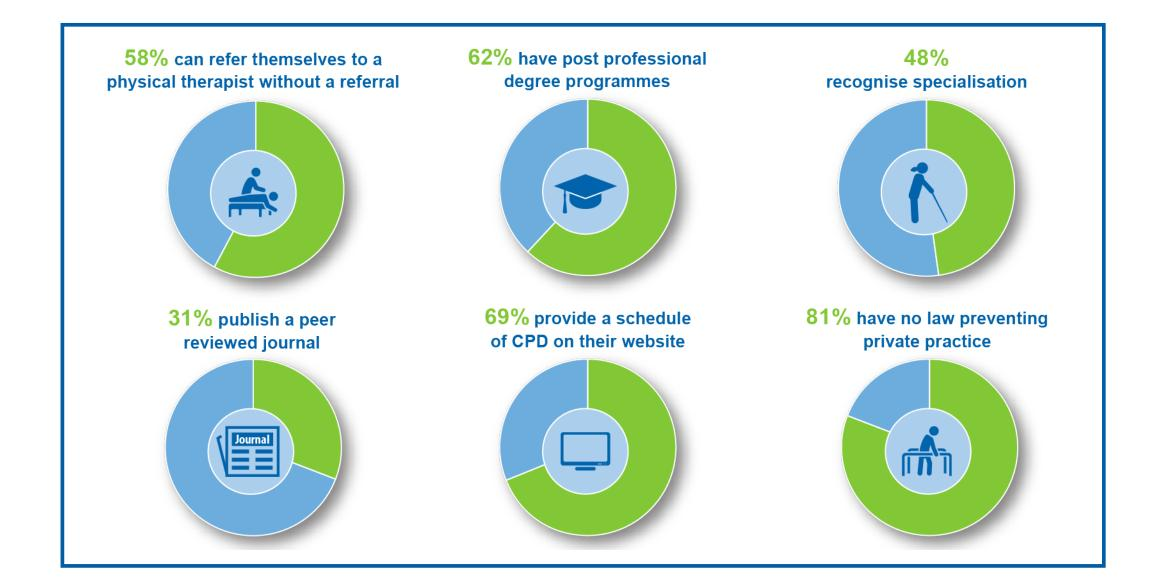
#### ARE THERE PHYSICAL THERAPY SUPPORT PERSONNEL IN THE WORKFORCE IN YOUR COUNTRY?

#### DO PHYSICAL THERAPISTS NEED TO BE A MEMBER OF YOUR ORGANISATION TO PRACTICE IN YOUR COUNTRY?



# **GLOBAL | A PICTURE OF THE PROFESSION**







#### WCPT MEMBER ORGANISATIONS FROM THE FOLLOWING COUNTRIES RESPONDED:

Africa	Region	Asia Western	Pacific Region	Europe	ean Region	North America Caribbean Region	South America Region
Benin	Swaziland	Afghanistan	Philippines	Albania	Kosovo	Barbados	Argentina
Cameroon	Tanzania	Australia	Saudi Arabia	Austria	Latvia	Bermuda	Bolivia
Congo (Democratic Republic)	Тодо	Bangladesh	Singapore	Belgium	Lebanon	Canada	Brazil
Ethiopia	Uganda	Bhutan	Taiwan	Bosnia and Herzegovina	Liechtenstein	Guyana	Chile
Ghana	Zambia	Cambodia	United Arab Emirates	Bulgaria	Lithuania	Haiti	Colombia
Ivory Coast	Zimbabwe	Fiji		Cyprus	Luxembourg	Jamaica	Costa Rica
Kenya		Hong Kong		Czech Republic	Malta	Panama	Ecuador
Madagascar		Indonesia		Denmark	Montenegro	Puerto Rico	Mexico
Malawi		Japan		Finland	Netherlands	St Lucia	Peru
Mali		Korea (South)		Georgia	Norway	Suriname	Uruguay
Mauritius		Kuwait		Germany	Poland	Trinidad and Tobago	
Namibia		Macau		Greece	Portugal	United States	
Niger		Malaysia		Hungary	Slovenia		
Nigeria		Mongolia		Iceland	Spain		
Rwanda		Myanmar		Ireland	Sweden		
Senegal		Nepal		Israel	Switzerland		
South Africa		New Zealand		Italy	Ukraine		
Sudan		Papua New Guinea		Jordan	United Kingdom		

The survey was sent to WCPT's 120 member organisations, of which 105 responded, representing an 88% response rate.

# **STAY IN TOUCH**





Find out more about physical therapy around the world: Global profiles



Follow WCPT on social media @WCPT1951



www.wcpt.org

#### DISCLAIMER

- The data in this report is based on responses to annual surveys sent to WCPT's member organisations.
- In 2019 the annual survey was sent to 120 member organisations and 105 responded. The census date was 30 June 2019.
- Some data in this report has been collated from other sources available to WCPT.
- If you have any questions or concerns, or want to make changes to your country's data, please contact <u>countryprofile@wcpt.org</u>.

#### © World Confederation for Physical Therapy 2019