

# World Confederation for Physical Therapy

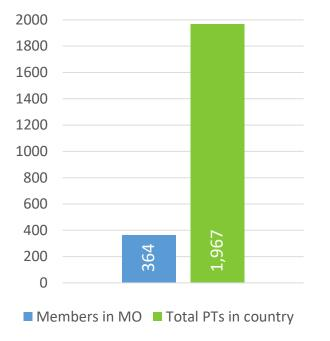
# SINGAPORE

# WCPT COUNTRY PROFILE 2019

# SINGAPORE | NUMBERS

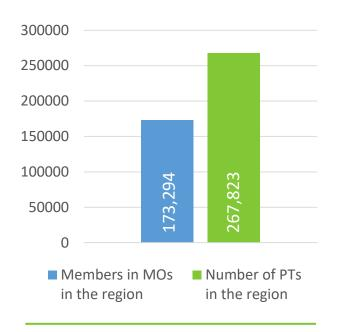


### Physical therapists in the country



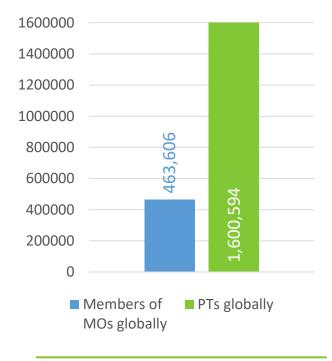
19% of PTs in the country are members of the Singapore Physiotherapy Association

### Physical therapists in the AWP Region of WCPT



65% of PTs in the region are members of a WCPT member organisation

### Physical therapists in the world

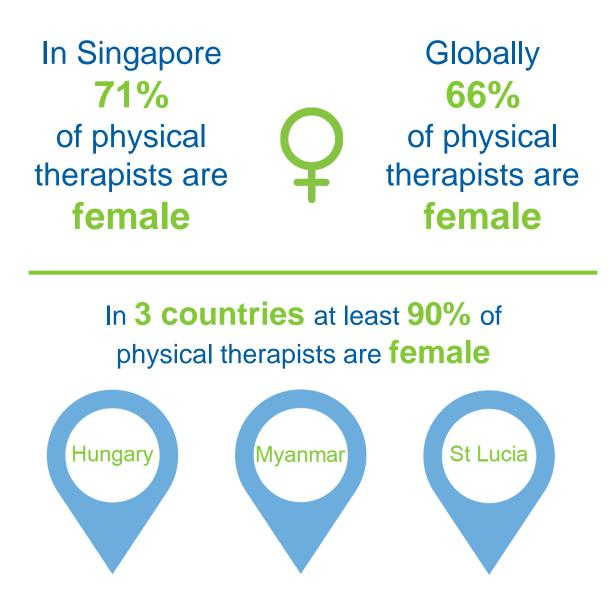


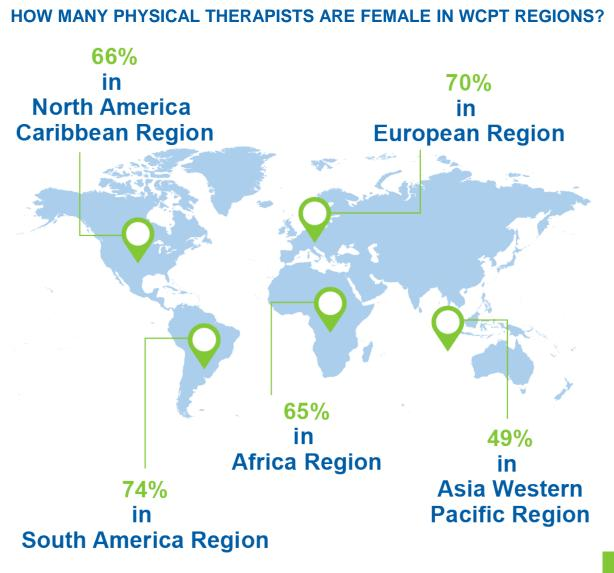
29% of PTs in the world are members of a WCPT member organisation

The data in this report is based on responses to annual surveys sent to WCPT's member organisations. In 2019 the annual survey was sent to 120 member organisations and 105 responded. Some data has been collated from other sources available to WCPT.

# SINGAPORE | GENDER







# SINGAPORE | MEMBERSHIP IN YOUR REGION



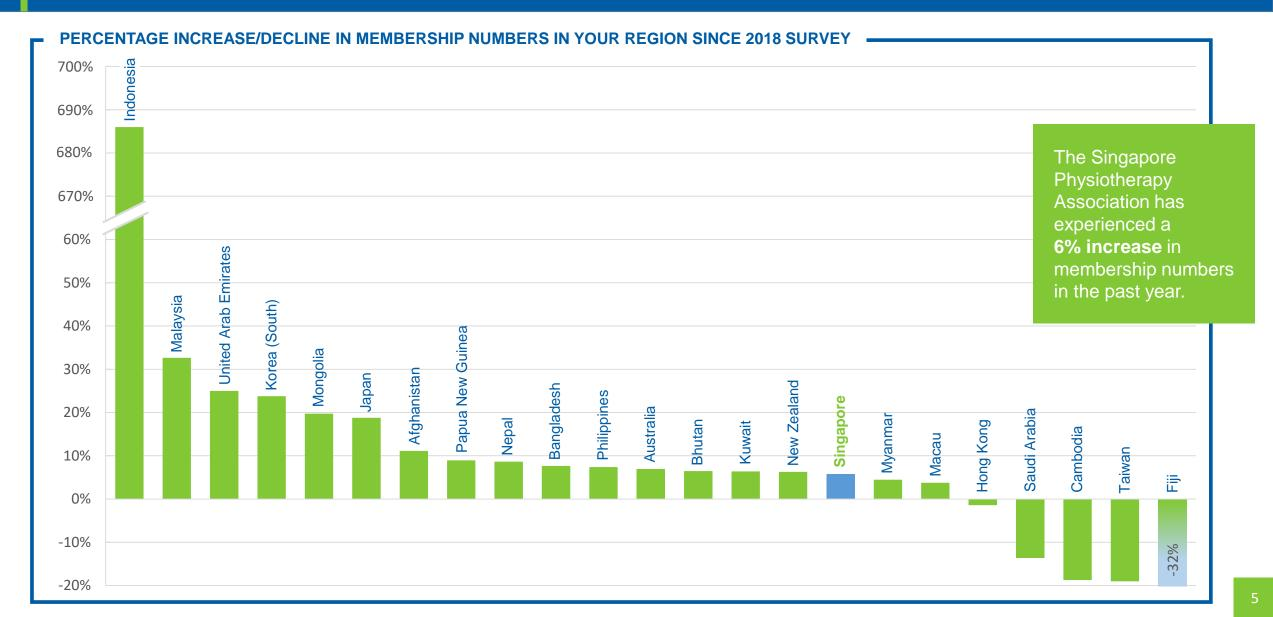
| Country       | Number of members | Number of physical therapists |
|---------------|-------------------|-------------------------------|
| Japan         | 99,240            | 132,000                       |
| Korea (South) | 24,872            | 38,015                        |
| Australia     | 19,135            | 33,792                        |
| Indonesia     | 13,337            | 13,337                        |
| Philippines   | 5,327             | 14,610                        |
| New Zealand   | 3,626             | 5,422                         |
| Malaysia      | 1,300             | 2,326                         |
| Hong Kong     | 1,049             | 3,447                         |
| Bangladesh    | 900               | 2,135                         |
| Taiwan        | 881               | 6,851                         |
| Myanmar       | 842               | 600                           |
| Kuwait        | 500               | 1,500                         |

| Country              | Number of members | Number of physical therapists |
|----------------------|-------------------|-------------------------------|
| Nepal                | 402               | 2,000                         |
| Saudi Arabia         | 380               | 5,000                         |
| Singapore            | 364               | 1,967                         |
| Afghanistan          | 300               | 1,100                         |
| United Arab Emirates | 250               | 2,866                         |
| Mongolia             | 176               | 176                           |
| Macau                | 138               | 145                           |
| Cambodia             | 126               | 326                           |
| Papua New Guinea     | 73                | 72                            |
| Fiji                 | 43                | 96                            |
| Bhutan               | 33                | 40                            |

The Singapore Physiotherapy Association is the **ninth smallest** member organisation in the Asia Western Pacific Region of WCPT.

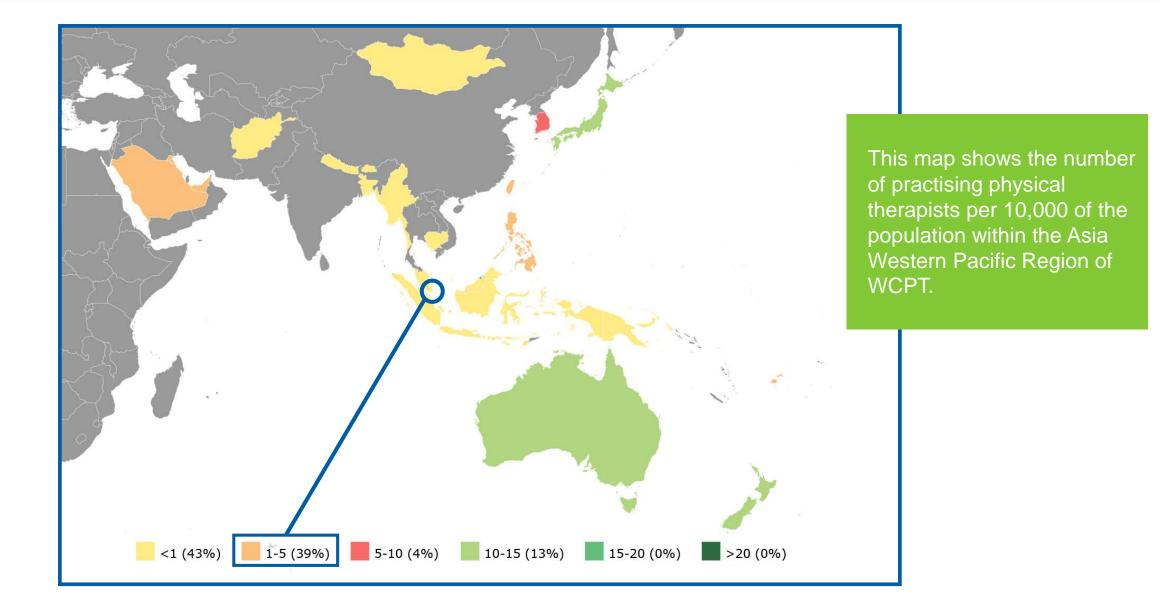
# **SINGAPORE | MEMBERSHIP CHANGE**





# ASIA WESTERN PACIFIC | IN YOUR REGION

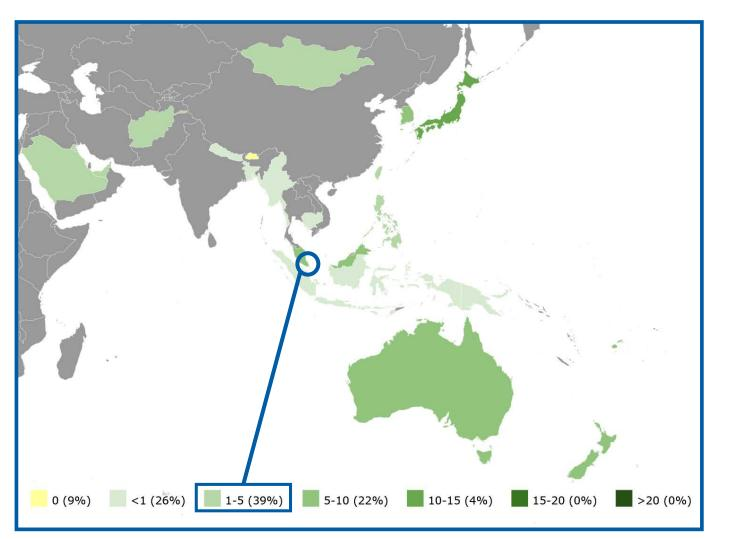




# SINGAPORE | ENTRY-LEVEL PROGRAMMES



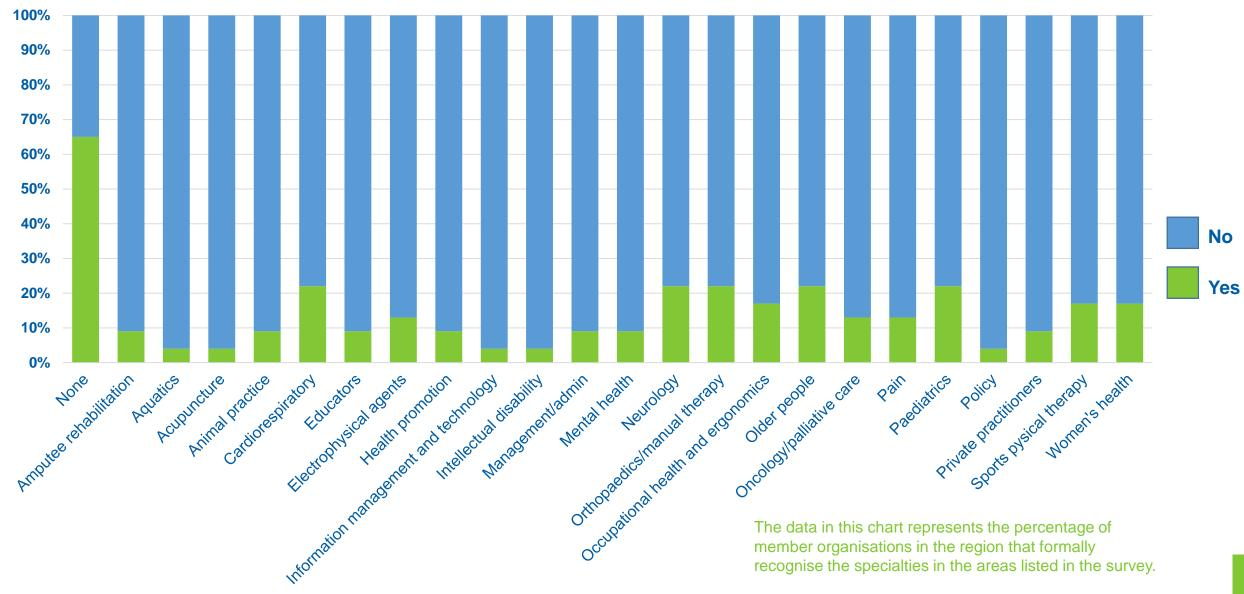
### **ENTRY-LEVEL EDUCATION PROGRAMMES PER 5,000,000 POPULATION**



**1.8** entry-level education programmes in your country per 5 million population

**3** is the **average** number of entry-level education programmes per 5 million population in the **Asia Western Pacific Region of WCPT** 

# **ASIA WESTERN PACIFIC | SPECIALISATION IN THE REGION**



member organisations in the region that formally recognise the specialties in the areas listed in the survey.

**World Confederation** 

for Physical Therapy

# ASIA WESTERN PACIFIC | FUNDING IN YOUR REGION



| How is physical therapy<br>funded in your region? | Afghanistan | Australia | Bangladesh | Bhutan | Cambodia | Fiji | Hong Kong | Indonesia | Japan | Korea (South) | Kuwait | Macau | Malaysia | Mongolia | Myanmar | Nepal | New Zealand | Papua New Guinea | Philippines | Saudi Arabia | Singapore | Taiwan | United Arab Emirates |
|---|-------------|-----------|------------|--------|----------|------|-----------|-----------|-------|---------------|--------|-------|----------|----------|---------|-------|-------------|------------------|-------------|--------------|-----------|--------|----------------------|
| Personal out of pocket payments                   |             |           |            |        |          |      |           |           |       |               |        |       |          |          |         |       |             |                  |             |              |           |        |                      |
| Private or voluntary insurance premiums           |             |           |            |        |          |      |           |           |       |               |        |       |          |          |         |       |             |                  |             |              |           |        |                      |
| Public tax funded system                          |             |           |            |        |          |      |           |           |       |               |        |       |          |          |         |       |             |                  |             |              |           |        |                      |
| Compulsory insurance premiums                     |             |           |            |        |          |      |           |           |       |               |        |       |          |          |         |       |             |                  |             |              |           |        |                      |
| Other   |             |           |            |        |          |      |           |           |       |               |        |       |          |          |         |       |             |                  |             |              |           |        |                      |

**Private** 

**Public** 

Both

The data in this chart represents how physical therapy is funded in your region, for both public and private health sectors

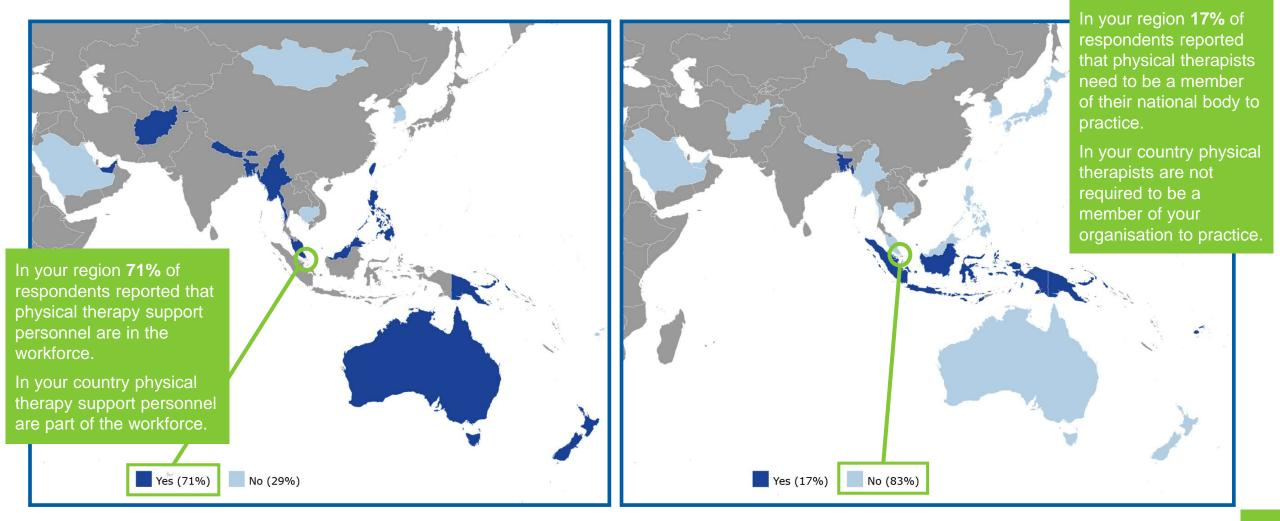
Neither

# SINGAPORE | PRACTICE IN YOUR REGION



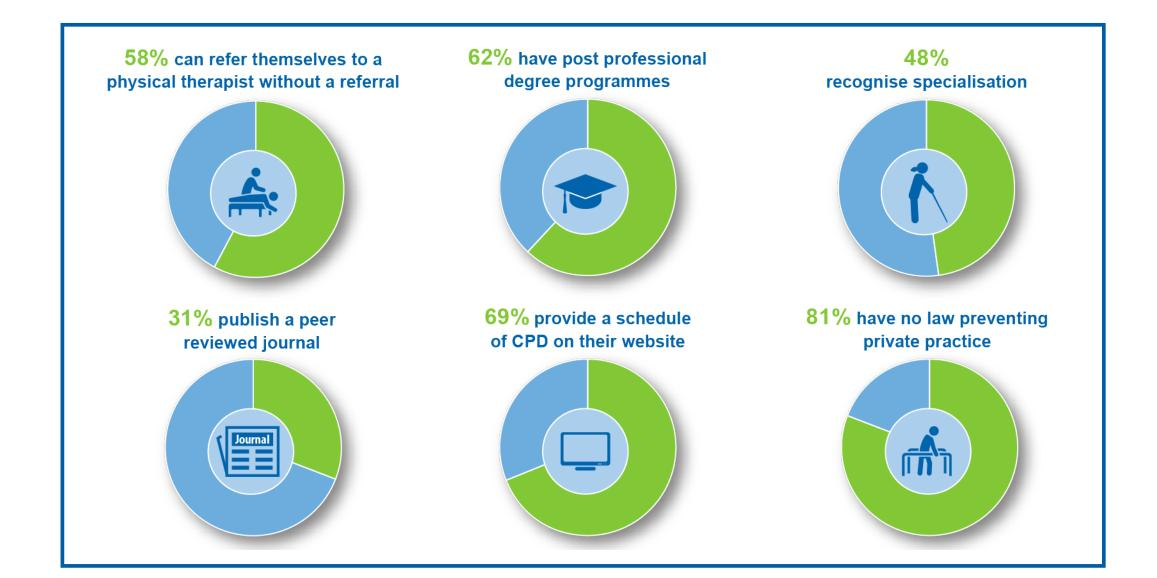
## ARE THERE PHYSICAL THERAPY SUPPORT PERSONNEL IN THE WORKFORCE IN YOUR COUNTRY?

# DO PHYSICAL THERAPISTS NEED TO BE A MEMBER OF YOUR ORGANISATION TO PRACTICE IN YOUR COUNTRY?



# **GLOBAL | A PICTURE OF THE PROFESSION**







### WCPT MEMBER ORGANISATIONS FROM THE FOLLOWING COUNTRIES RESPONDED:

| Africa                         | Region    | Asia Western     | Pacific Region          | European Region           |                | South America<br>Region |            |  |  |
|--------------------------------|-----------|------------------|-------------------------|---------------------------|----------------|-------------------------|------------|--|--|
| Benin                          | Swaziland | Afghanistan      | Philippines             | Albania                   | Kosovo         | Barbados                | Argentina  |  |  |
| Cameroon                       | Tanzania  | Australia        | Saudi Arabia            | Austria                   | Latvia         | Bermuda                 | Bolivia    |  |  |
| Congo (Democratic<br>Republic) | Тодо      | Bangladesh       | Singapore               | Belgium                   | Lebanon        | Canada                  | Brazil     |  |  |
| Ethiopia                       | Uganda    | Bhutan           | Taiwan                  | Bosnia and<br>Herzegovina | Liechtenstein  | Guyana                  | Chile      |  |  |
| Ghana                          | Zambia    | Cambodia         | United Arab<br>Emirates | Bulgaria                  | Lithuania      | Haiti                   | Colombia   |  |  |
| Ivory Coast                    | Zimbabwe  | Fiji             |                         | Cyprus                    | Luxembourg     | Jamaica                 | Costa Rica |  |  |
| Kenya                          |           | Hong Kong        |                         | Czech Republic            | Malta          | Panama                  | Ecuador    |  |  |
| Madagascar                     |           | Indonesia        |                         | Denmark                   | Montenegro     | Puerto Rico             | Mexico     |  |  |
| Malawi                         |           | Japan            |                         | Finland                   | Netherlands    | St Lucia                | Peru       |  |  |
| Mali                           |           | Korea (South)    |                         | Georgia                   | Norway         | Suriname                | Uruguay    |  |  |
| Mauritius                      |           | Kuwait           |                         | Germany                   | Poland         | Trinidad and<br>Tobago  |            |  |  |
| Namibia                        |           | Macau            |                         | Greece                    | Portugal       | United States           |            |  |  |
| Niger                          |           | Malaysia         |                         | Hungary                   | Slovenia       |                         |            |  |  |
| Nigeria                        |           | Mongolia         |                         | Iceland                   | Spain          |                         |            |  |  |
| Rwanda                         |           | Myanmar          |                         | Ireland                   | Sweden         |                         |            |  |  |
| Senegal                        |           | Nepal            |                         | Israel                    | Switzerland    |                         |            |  |  |
| South Africa                   |           | New Zealand      |                         | Italy                     | Ukraine        |                         |            |  |  |
| Sudan                          |           | Papua New Guinea |                         | Jordan                    | United Kingdom |                         |            |  |  |

The survey was sent to WCPT's 120 member organisations, of which 105 responded, representing an 88% response rate.

# **STAY IN TOUCH**





Find out more about physical therapy around the world: Global profiles



Follow WCPT on social media @WCPT1951



www.wcpt.org

### DISCLAIMER

- The data in this report is based on responses to annual surveys sent to WCPT's member organisations.
- In 2019 the annual survey was sent to 120 member organisations and 105 responded. The census date was 30 June 2019.
- Some data in this report has been collated from other sources available to WCPT.
- If you have any questions or concerns, or want to make changes to your country's data, please contact <u>countryprofile@wcpt.org</u>.

### © World Confederation for Physical Therapy 2019