


TAIWAN

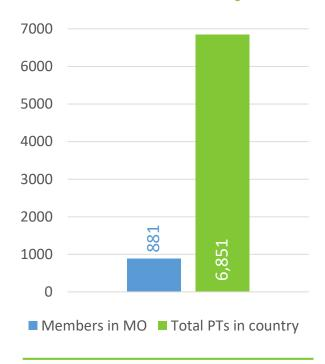
WCPT COUNTRY PROFILE

2019

TAIWAN | NUMBERS

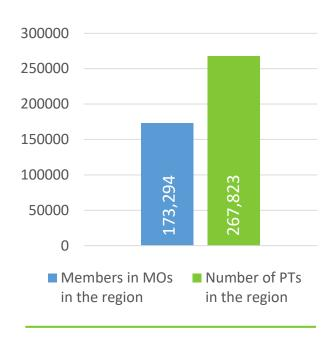


Physical therapists in the country



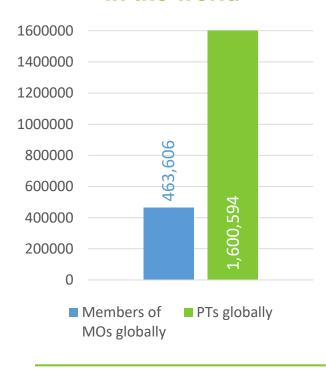
13% of PTs in the country are members of the TaiwanPhysical Therapy Association

Physical therapists in the AWP Region of WCPT



65% of PTs in the region are members of a WCPT member organisation

Physical therapists in the world



29% of PTs in the world are members of a WCPT member organisation

TAIWAN | GENDER



In Taiwan
59%
of physical
therapists are
female



Globally
66%
of physical
therapists are
female

In 3 countries at least 90% of physical therapists are female







HOW MANY PHYSICAL THERAPISTS ARE FEMALE IN WCPT REGIONS? 66% 70% **North America** in **European Region Caribbean Region** 65% in 49% **Africa Region** in 74% **Asia Western Pacific Region** in

South America Region

TAIWAN | MEMBERSHIP IN YOUR REGION



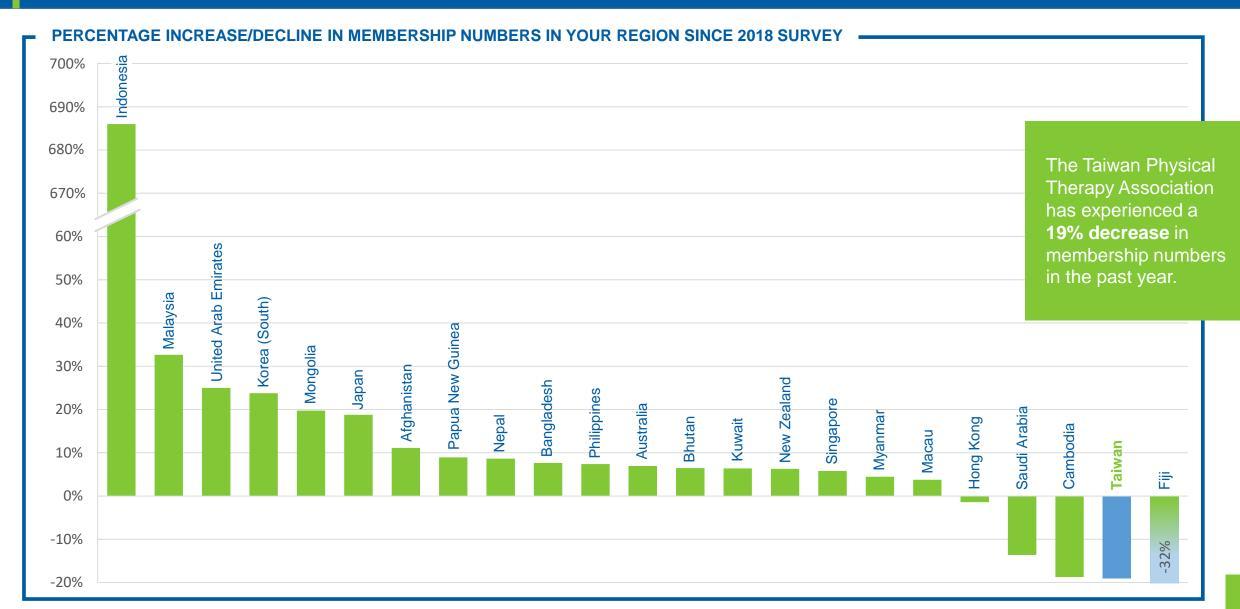
Country	Number of members	Number of physical therapists						
Japan	99,240	132,000						
Korea (South)	24,872	38,015						
Australia	19,135	33,792						
Indonesia	13,337	13,337						
Philippines	5,327	14,610						
New Zealand	3,626	5,422						
Malaysia	1,300	2,326						
Hong Kong	1,049	3,447						
Bangladesh	900	2,135						
Taiwan	881	6,851						
Myanmar	842	600						
Kuwait	500	1,500						

Country	Number of members	Number of physical therapists
Nepal	402	2,000
Saudi Arabia	380	5,000
Singapore	364	1,967
Afghanistan	300	1,100
United Arab Emirates	250	2,866
Mongolia	176	176
Macau	138	145
Cambodia	126	326
Papua New Guinea	73	72
Fiji	43	96
Bhutan	33	40

The Taiwan Physical Therapy Association is the **10th largest** member organisation in the Asia Western Pacific Region of WCPT.

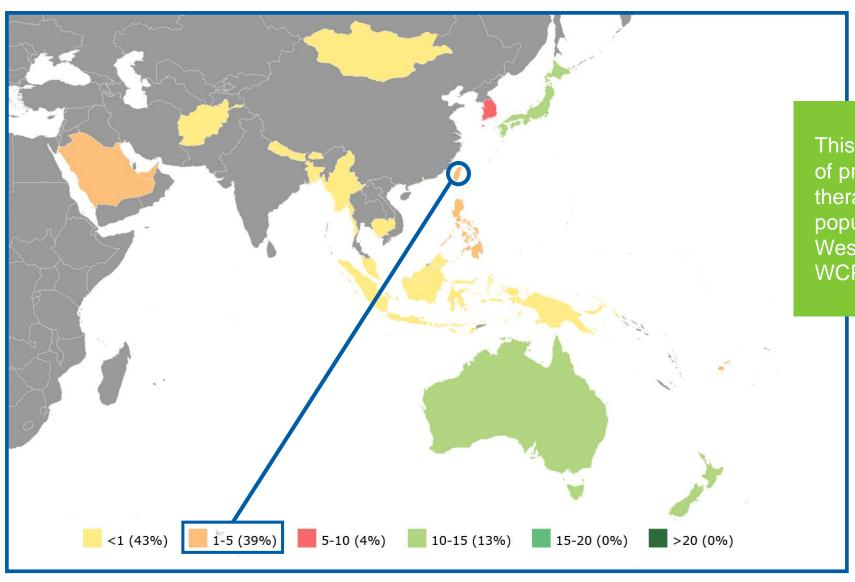
TAIWAN | MEMBERSHIP CHANGE





ASIA WESTERN PACIFIC | IN YOUR REGION



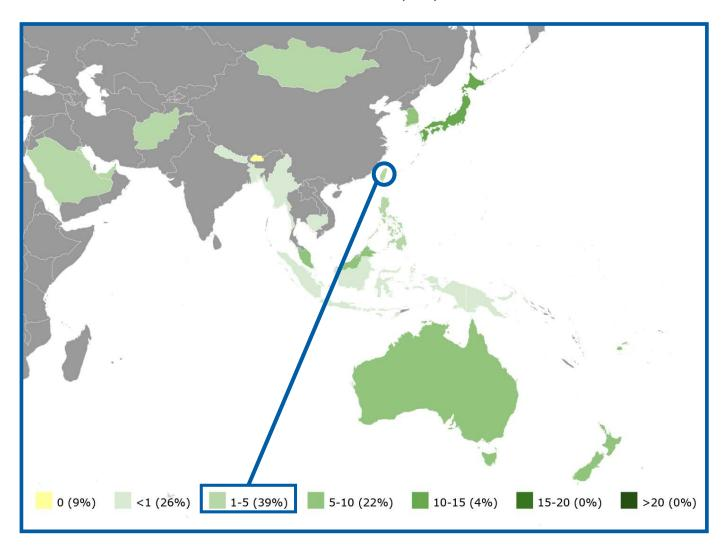


This map shows the number of practising physical therapists per 10,000 of the population within the Asia Western Pacific Region of WCPT.

TAIWAN | ENTRY-LEVEL PROGRAMMES



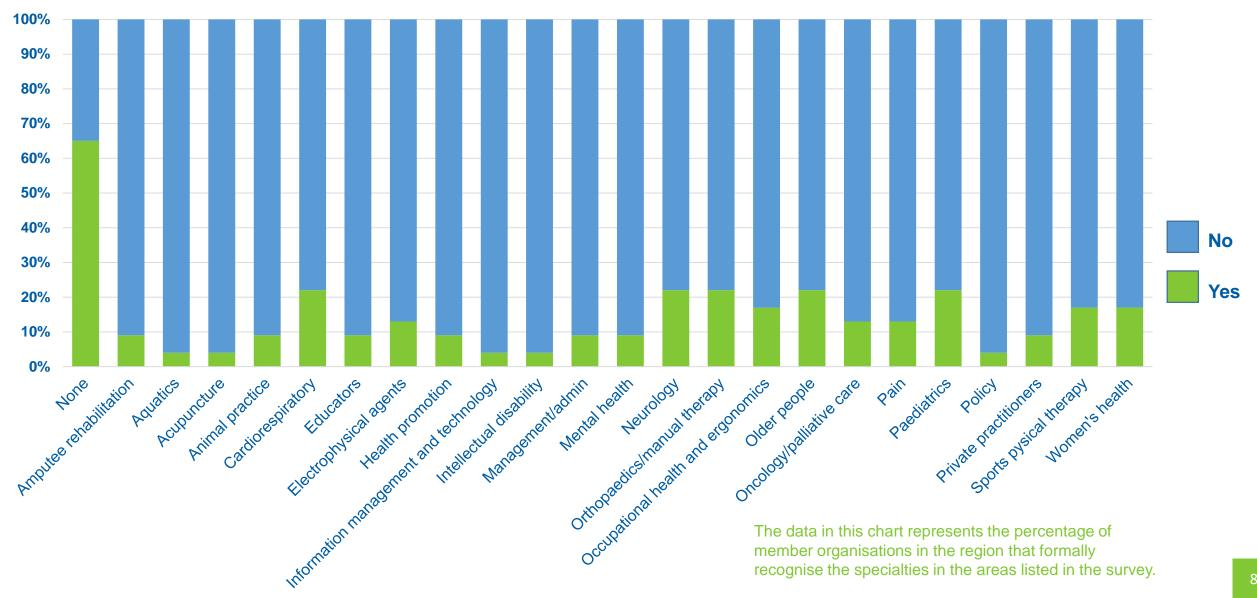
ENTRY-LEVEL EDUCATION PROGRAMMES PER 5,000,000 POPULATION



- 3.4 entry-level education programmes in your country per 5 million population
- 3 is the average number of entry-level education programmes per 5 million population in the Asia Western Pacific Region of WCPT

ASIA WESTERN PACIFIC | SPECIALISATION IN THE REGION





ASIA WESTERN PACIFIC | FUNDING IN YOUR REGION

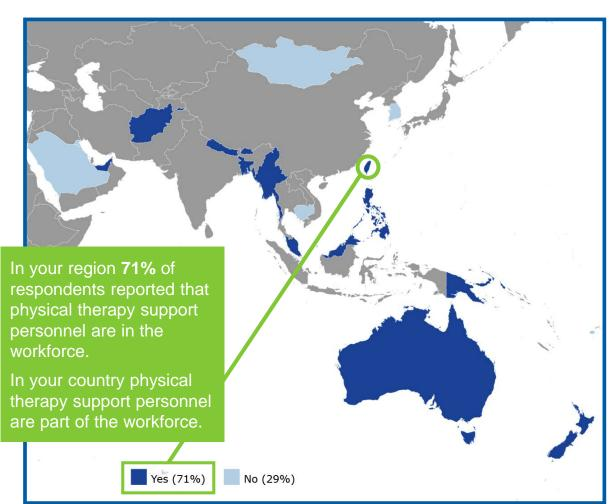


How is physical therapy funded in your region?	Afghanistan	Australia	Bangladesh	Bhutan	Cambodia	Fiji	Hong Kong	Indonesia	Japan	Korea (South)	Kuwait	Macau	Malaysia	Mongolia	Myanmar	Nepal	New Zealand	Papua New Guinea	Philippines	Saudi Arabia	Singapore	Taiwan	United Arab Emirates
Personal out of pocket payments																							
Private or voluntary insurance premiums																							
Public tax funded system																							
Compulsory insurance premiums																							
Other																							
he data in this chart represents how physical therapy is funded in your region. Private Public Both Neither																							

TAIWAN | PRACTICE IN YOUR REGION



ARE THERE PHYSICAL THERAPY SUPPORT PERSONNEL IN THE WORKFORCE IN YOUR COUNTRY?

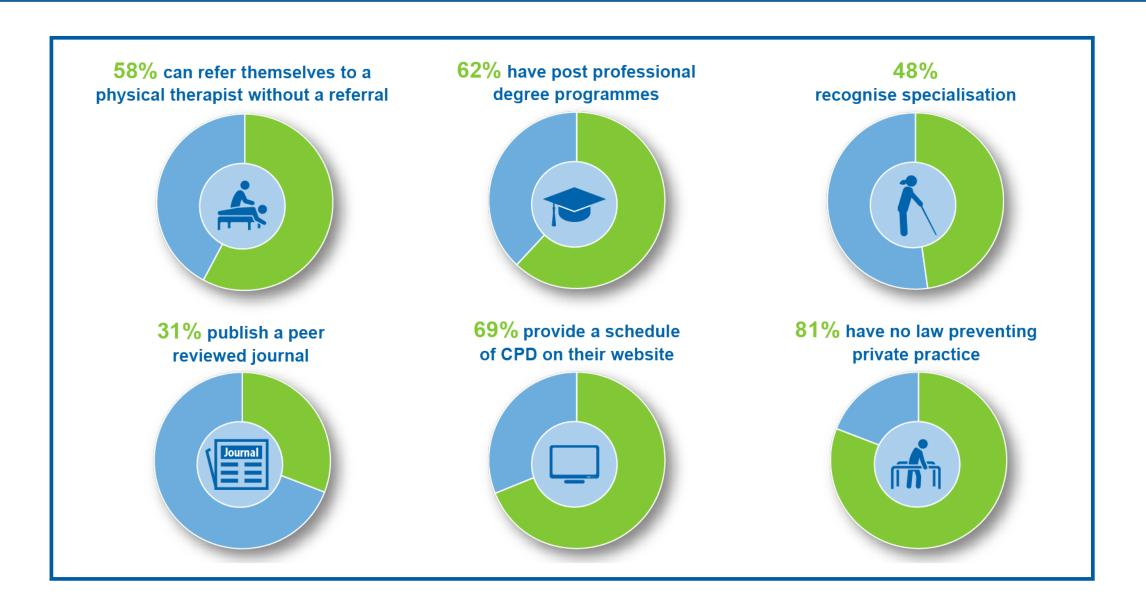


DO PHYSICAL THERAPISTS NEED TO BE A MEMBER OF YOUR ORGANISATION TO PRACTICE IN YOUR COUNTRY?



GLOBAL | A PICTURE OF THE PROFESSION





GLOBAL | RESPONSES TO SURVEY



WCPT MEMBER ORGANISATIONS FROM THE FOLLOWING COUNTRIES RESPONDED:

Africa	Region	Asia Western	Pacific Region	Europea	an Region	North America Caribbean Region	South America Region	
Benin	Swaziland	Afghanistan	Philippines	Albania	Kosovo	Barbados	Argentina	
Cameroon	Tanzania	Australia	Saudi Arabia	Austria	Latvia	Bermuda	Bolivia	
Congo (Democratic Republic)	Togo	Bangladesh	Singapore	Belgium	Lebanon	Canada	Brazil	
Ethiopia	Uganda	Bhutan	Taiwan	Bosnia and Herzegovina	Liechtenstein	Guyana	Chile	
Ghana	Zambia	Cambodia	United Arab Emirates	Bulgaria	Lithuania	Haiti	Colombia	
Ivory Coast	Zimbabwe	Fiji		Cyprus	Luxembourg	Jamaica	Costa Rica	
Kenya		Hong Kong		Czech Republic	Malta	Panama	Ecuador	
Madagascar		Indonesia		Denmark	Montenegro	Puerto Rico	Mexico	
Malawi		Japan		Finland	Netherlands	St Lucia	Peru	
Mali		Korea (South)		Georgia	Norway	Suriname	Uruguay	
Mauritius		Kuwait		Germany	Poland	Trinidad and Tobago		
Namibia		Macau		Greece	Portugal	United States		
Niger		Malaysia		Hungary	Slovenia			
Nigeria		Mongolia		Iceland	Spain			
Rwanda		Myanmar		Ireland	Sweden			
Senegal		Nepal		Israel	Switzerland			
South Africa		New Zealand		Italy	Ukraine			
Sudan		Papua New Guinea		Jordan	United Kingdom			

STAY IN TOUCH





Find out more about physical therapy around the world:

Global profiles



Follow WCPT on social media @WCPT1951



www.wcpt.org

DISCLAIMER

- The data in this report is based on responses to annual surveys sent to WCPT's member organisations.
- In 2019 the annual survey was sent to 120 member organisations and 105 responded. The census date was 30 June 2019.
- Some data in this report has been collated from other sources available to WCPT.
- If you have any questions or concerns, or want to make changes to your country's data, please contact countryprofile@wcpt.org.