

# World Confederation for Physical Therapy

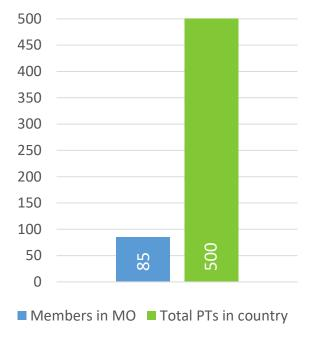
# ETHIOPIA

# wort country profile 2019

#### **ETHIOPIA | NUMBERS**

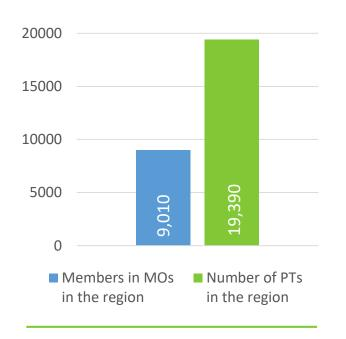


#### Physical therapists in the country



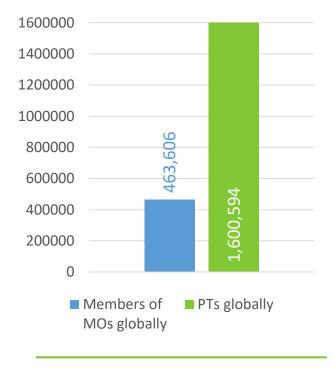
17% of PTs in the country are members of the EthiopianPhysiotherapists' Association

#### Physical therapists in the Africa Region of WCPT



46% of PTs in the region are members of a WCPT member organisation

# Physical therapists in the world



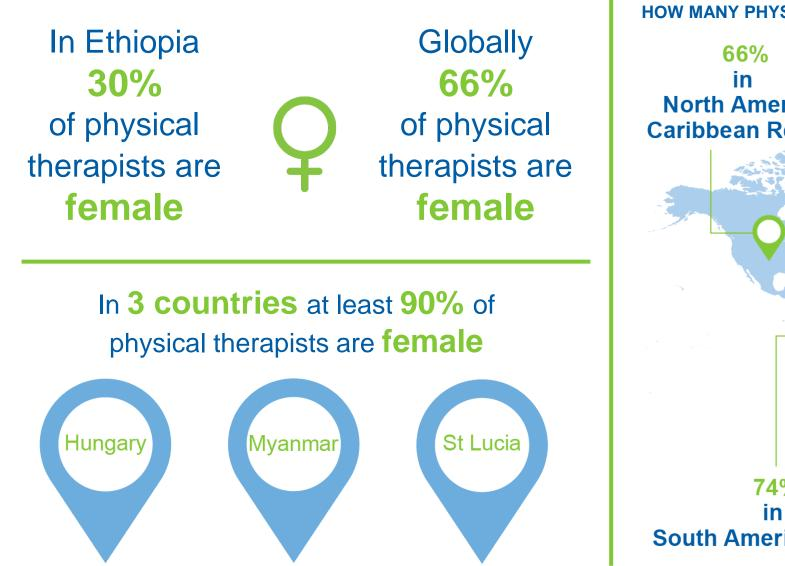
29% of PTs in the world are members of a WCPT member organisation

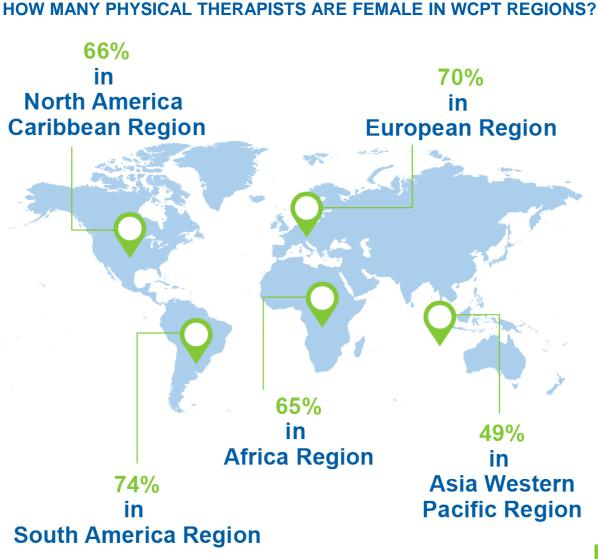
The data in this report is based on responses to annual surveys sent to WCPT's member organisations. In 2019 the annual survey was sent to 120 member organisations and 105 responded. Some data has been collated from other sources available to WCPT.

### ETHIOPIA | GENDER



World Confederation for Physical Therapy





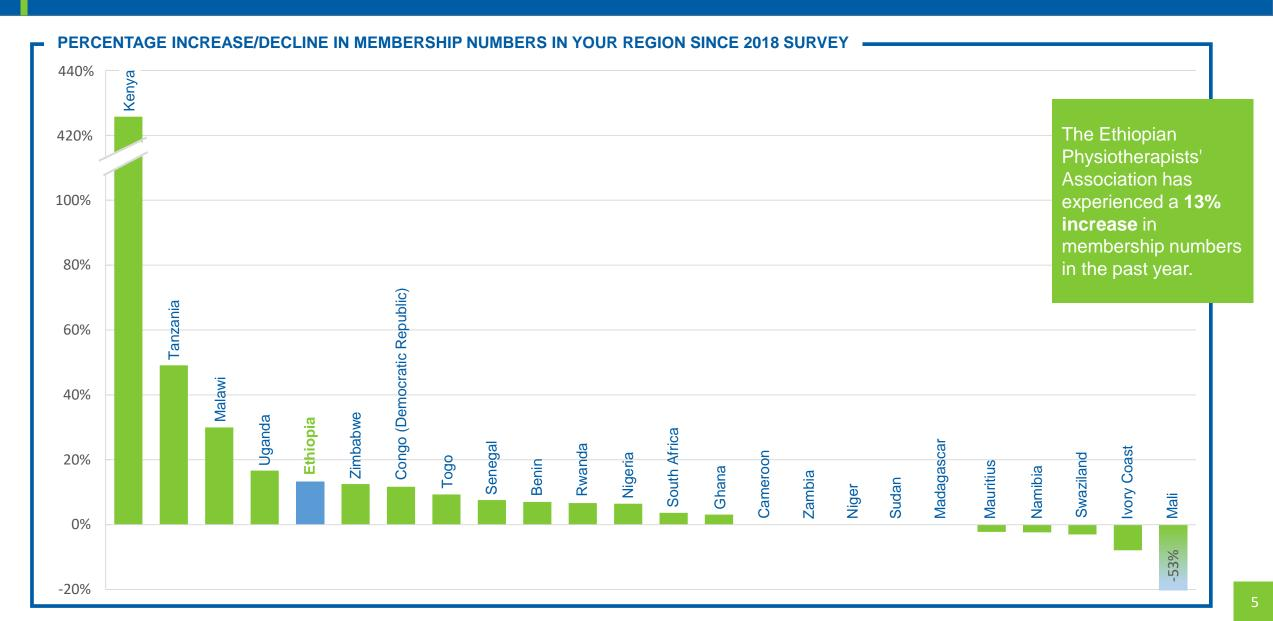


Country	Number of members	Number of physical therapists	Country	Number of members	Number of physical therapists
South Africa	4,291	7,937	Тодо	82	350
enya	2,161	2,370	Rwanda	80	320
igeria	690	2,310	Zambia	79	900
ongo (Democratic Republic)	201	800	Mali	74	150
nana	165	185	Uganda	70	300
meroon	150	290	Ivory Coast	70	155
nibia	123	131	Sudan	69	1,200
egal	99	132	Malawi	65	124
nin	92	148	Zimbabwe	63	502
dagascar	90	200	Niger	50	65
nzania	85	217	Mauritius	44	70
liopia	85	500	Swaziland	32	34

## **ETHIOPIA | MEMBERSHIP CHANGE**



World Confederation for Physical Therapy

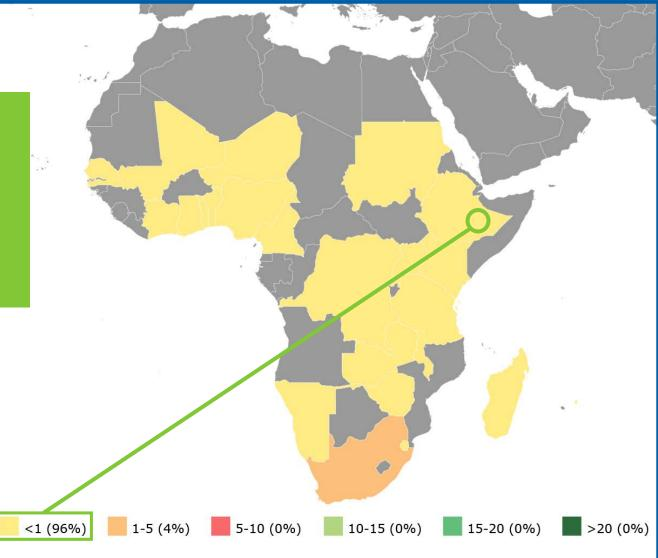


#### **AFRICA | IN YOUR REGION**



World Confederation for Physical Therapy

This map shows the number of practising physical therapists per 10,000 of the population within the Africa Region of WCPT.

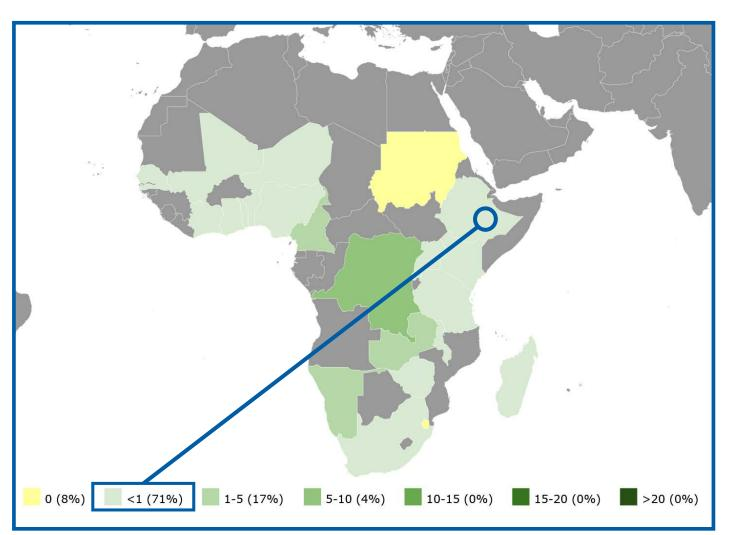


# ETHIOPIA | ENTRY-LEVEL PROGRAMMES



World Confederation for Physical Therapy

#### **ENTRY-LEVEL EDUCATION PROGRAMMES PER 5,000,000 POPULATION**

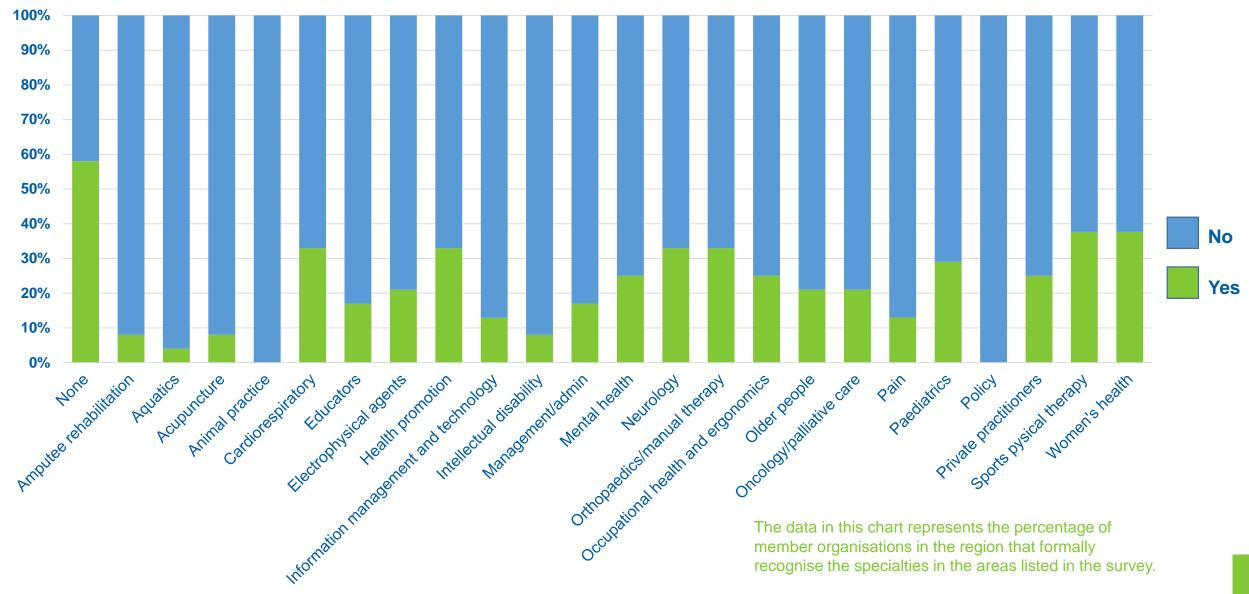


**0.1** entry-level education programmes in your country per 5 million population

1 is the average number of entry-level education programmes per 5 million population in the Africa Region of WCPT

#### **AFRICA | SPECIALISATION IN THE REGION**





### AFRICA | FUNDING IN YOUR REGION



**Public** 

Both

**Private** 

How is physical therapy funded in your region?	Benin	Cameroon	Congo (Democratic Republic)	Ethiopia	Ghana	Ivory Coast	Kenya	Madagascar	Malawi	Mali	Mauritius	Namibia	Niger	Nigeria	Rwanda	Senegal	South Africa	Sudan	Swaziland	Tanzania	Тодо	Uganda	Zambia	Zimbabwe
Personal out of pocket payments																								
Private or voluntary insurance premiums																								
Public tax funded system																								
Compulsory insurance premiums																								
Other																								

The data in this chart represents how physical therapy is funded in your region, for both public and private health sectors

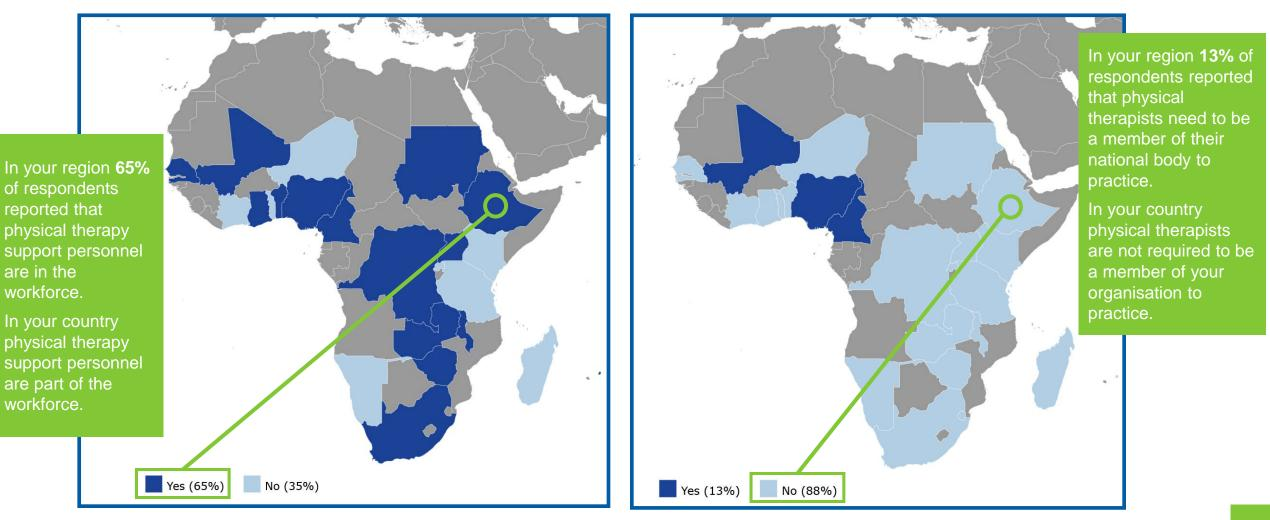
Neither

# **ETHIOPIA | PRACTICE IN YOUR REGION**



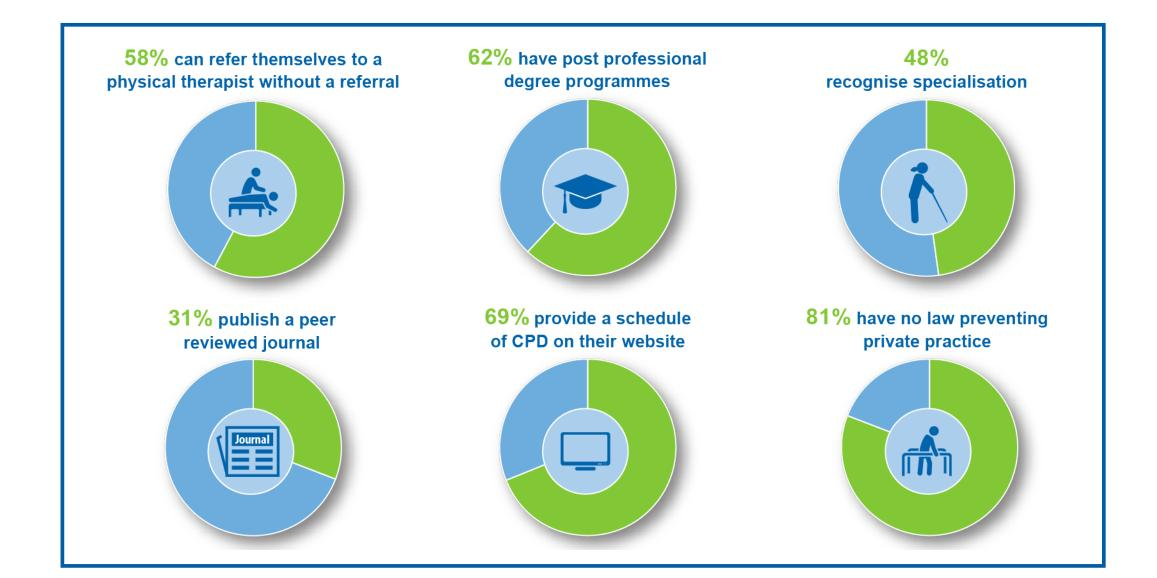
#### ARE THERE PHYSICAL THERAPY SUPPORT PERSONNEL IN THE WORKFORCE IN YOUR COUNTRY?

#### DO PHYSICAL THERAPISTS NEED TO BE A MEMBER OF YOUR ORGANISATION TO PRACTICE IN YOUR COUNTRY?



# **GLOBAL | A PICTURE OF THE PROFESSION**







#### WCPT MEMBER ORGANISATIONS FROM THE FOLLOWING COUNTRIES RESPONDED:

Africa Region		Asia Western	Pacific Region	Europe	ean Region	North America Caribbean Region	South America Region		
Benin	Swaziland	Afghanistan	Philippines	Albania	Kosovo	Barbados	Argentina		
Cameroon	Tanzania	Australia	Saudi Arabia	Austria	Latvia	Bermuda	Bolivia		
Congo (Democratic Republic)	Тодо	Bangladesh	Singapore	Belgium	Lebanon	Canada	Brazil		
Ethiopia	Uganda	Bhutan	Taiwan	Bosnia and Herzegovina	Liechtenstein	Guyana	Chile		
Ghana	Zambia	Cambodia	United Arab Emirates	Bulgaria	Lithuania	Haiti	Colombia		
Ivory Coast	Zimbabwe	Fiji		Cyprus	Luxembourg	Jamaica	Costa Rica		
Kenya		Hong Kong		Czech Republic	Malta	Panama	Ecuador		
Madagascar		Indonesia		Denmark	Montenegro	Puerto Rico	Mexico		
Malawi		Japan		Finland	Netherlands	St Lucia	Peru		
Mali		Korea (South)		Georgia	Norway	Suriname	Uruguay		
Mauritius		Kuwait		Germany	Poland	Trinidad and Tobago			
Namibia		Macau		Greece	Portugal	United States			
Niger		Malaysia		Hungary	Slovenia				
Nigeria		Mongolia		Iceland	Spain				
Rwanda		Myanmar		Ireland	Sweden				
Senegal		Nepal		Israel	Switzerland				
South Africa		New Zealand		Italy	Ukraine				
Sudan		Papua New Guinea		Jordan	United Kingdom				

The survey was sent to WCPT's 120 member organisations, of which 105 responded, representing an 88% response rate.

### **STAY IN TOUCH**





Find out more about physical therapy around the world: Global profiles



Follow WCPT on social media @WCPT1951



www.wcpt.org

#### DISCLAIMER

- The data in this report is based on responses to annual surveys sent to WCPT's member organisations.
- In 2019 the annual survey was sent to 120 member organisations and 105 responded. The census date was 30 June 2019.
- Some data in this report has been collated from other sources available to WCPT.
- If you have any questions or concerns, or want to make changes to your country's data, please contact <u>countryprofile@wcpt.org</u>.

#### © World Confederation for Physical Therapy 2019