

SUDAN

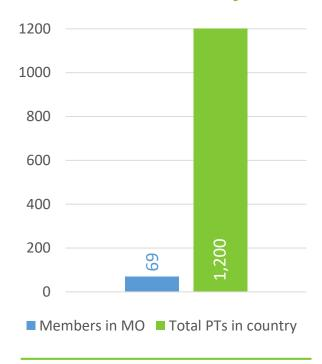
WCPT COUNTRY PROFILE

2019

SUDAN | NUMBERS

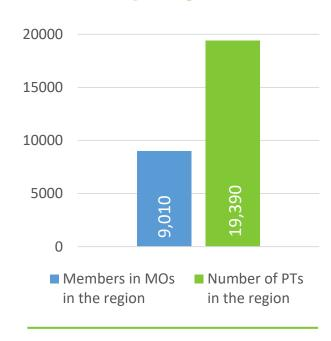


Physical therapists in the country



6% of PTs in the country are members of the Sudanese Physiotherapy Association

Physical therapists in the Africa Region of WCPT



46% of PTs in the region are members of a WCPT member organisation

Physical therapists in the world



29% of PTs in the world are members of a WCPT member organisation

SUDAN | GENDER



In Sudan
40%
of physical
therapists are
female



Globally
66%
of physical
therapists are
female

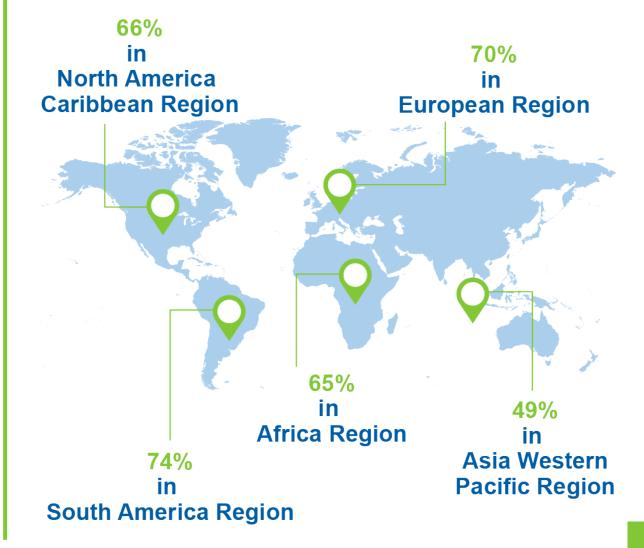
In 3 countries at least 90% of physical therapists are female







HOW MANY PHYSICAL THERAPISTS ARE FEMALE IN WCPT REGIONS?



SUDAN | MEMBERSHIP IN YOUR REGION



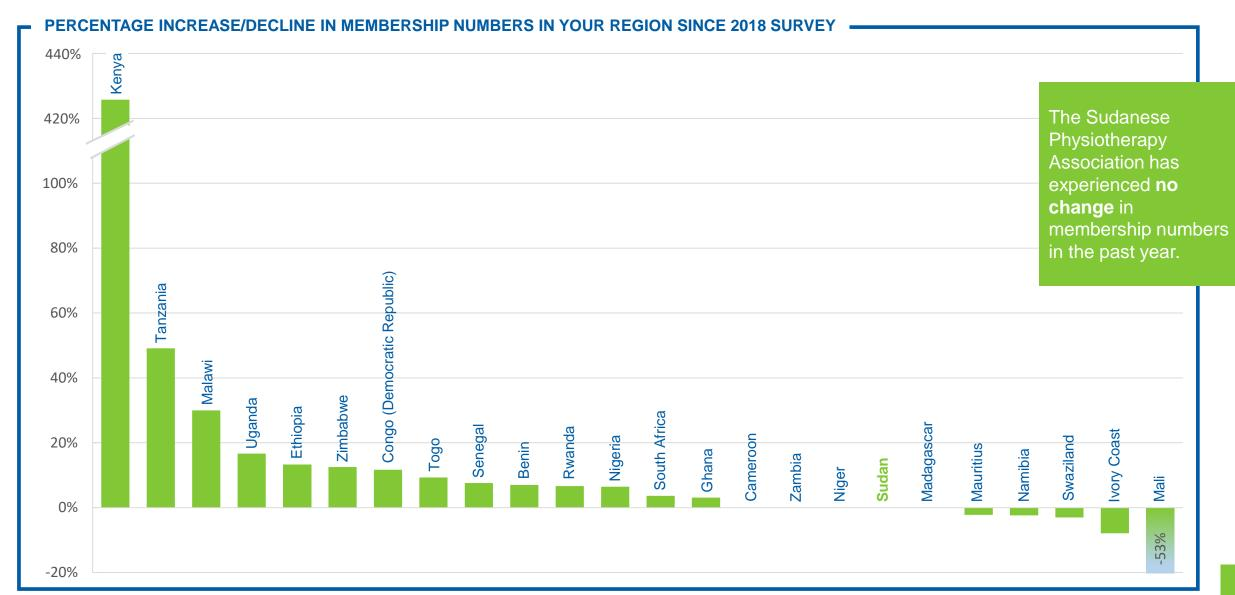
Number of members	Number of physical therapists
4,291	7,937
2,161	2,370
690	2,310
201	800
165	185
150	290
123	131
99	132
92	148
90	200
85	217
85	500
	members 4,291 2,161 690 201 165 150 123 99 92 90 85

Country	Number of members	Number of physical therapists					
Togo	82	350					
Rwanda	80	320					
Zambia	79	900					
Mali	74	150					
Uganda	70	300					
Ivory Coast	70	155					
Sudan	69	1,200					
Malawi	65	124					
Zimbabwe	63	502					
Niger	50	65					
Mauritius	44	70					
Swaziland	32	34					

The Sudanese
Physiotherapy
Association is the
sixth smallest
member
organisation in the
Africa Region of
WCPT.

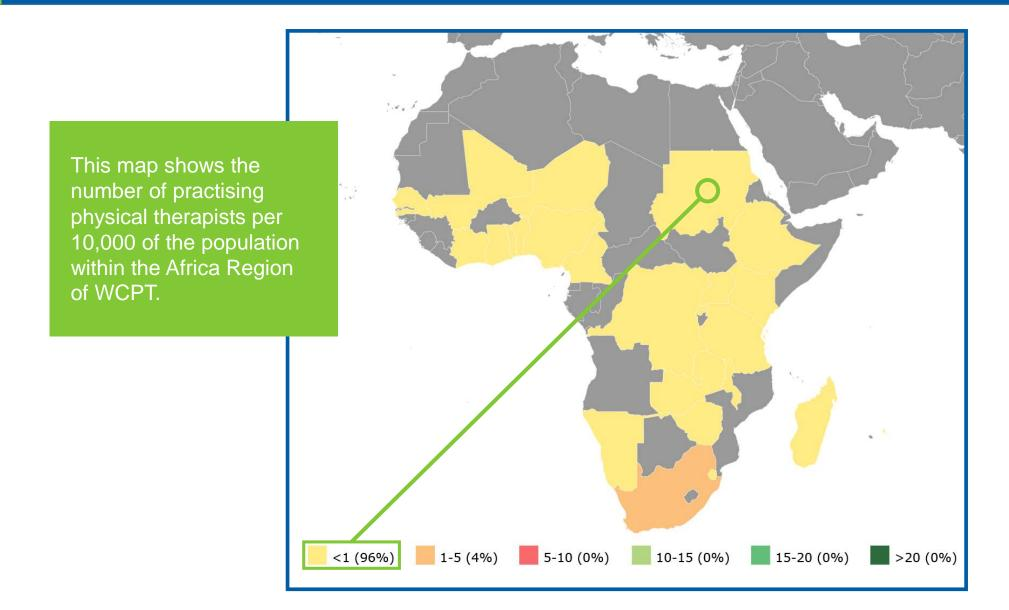
SUDAN | MEMBERSHIP CHANGE





AFRICA | IN YOUR REGION

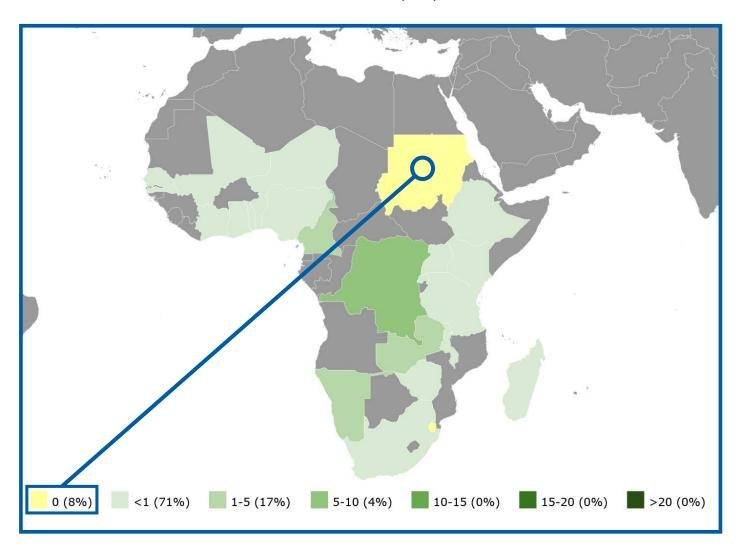




SUDAN | ENTRY-LEVEL PROGRAMMES



ENTRY-LEVEL EDUCATION PROGRAMMES PER 5,000,000 POPULATION

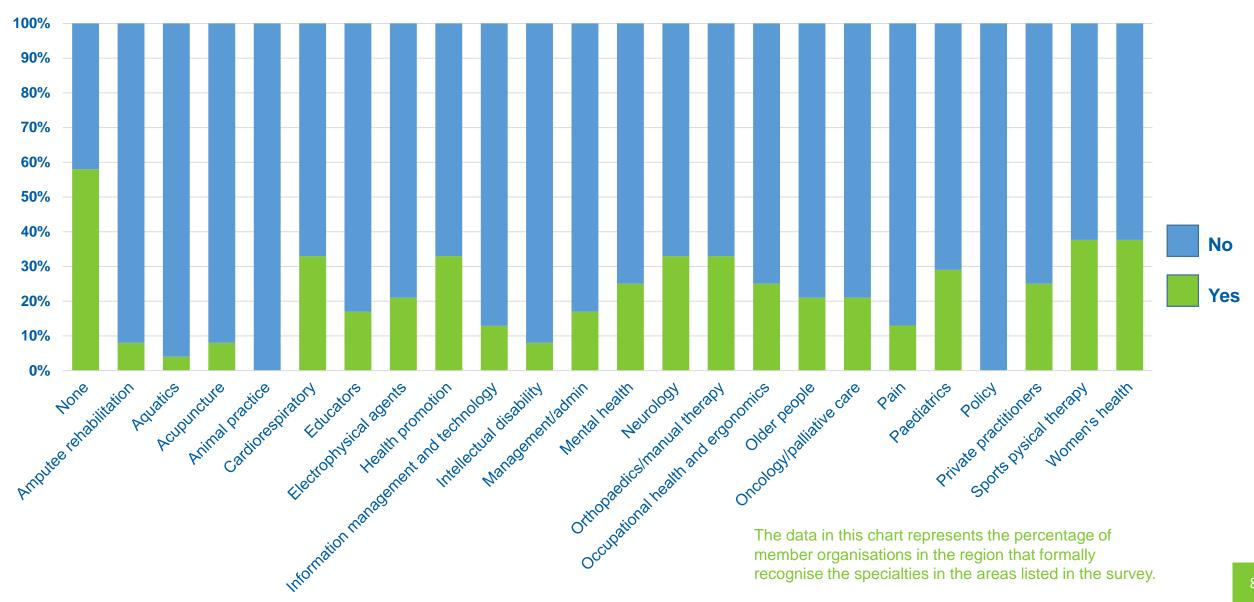


O entry-level education programmes in your country per 5 million population

is the average number of entry-level education programmes per 5 million population in the Africa Region of WCPT

AFRICA | SPECIALISATION IN THE REGION





AFRICA | FUNDING IN YOUR REGION

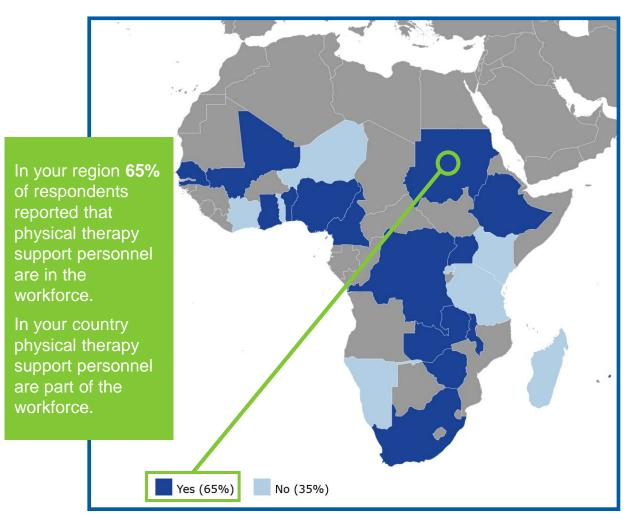


How is physical therapy funded in your region?	Benin	Cameroon	Congo (Democratic Republic)	Ethiopia	Ghana	Ivory Coast	Kenya	Madagascar	Malawi	Mali	Mauritius	Namibia	Niger	Nigeria	Rwanda	Senegal	South Africa	Sudan	Swaziland	Tanzania	Тодо	Uganda	Zambia	Zimbabwe
Personal out of pocket payments																								
Private or voluntary insurance premiums																								
Public tax funded system																								
Compulsory insurance premiums																								
Other																								
The data in this chart represents how phys	sical t	herac	ov is f	unded	d in						P	riva	te		Pul	blic		В	oth		N	eithe	er	

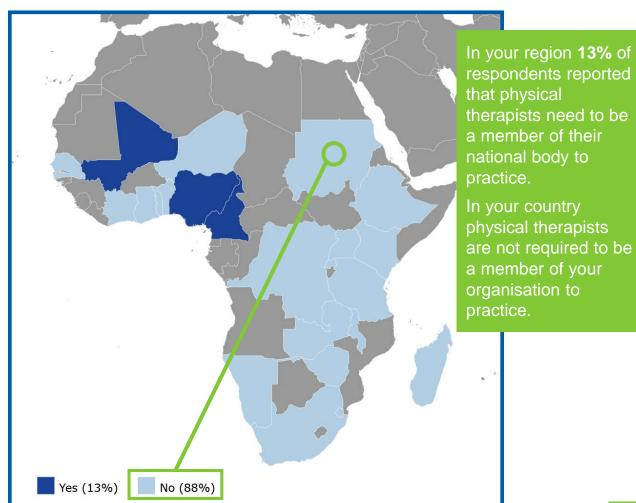
SUDAN | PRACTICE IN YOUR REGION



ARE THERE PHYSICAL THERAPY SUPPORT PERSONNEL IN THE WORKFORCE IN YOUR COUNTRY?

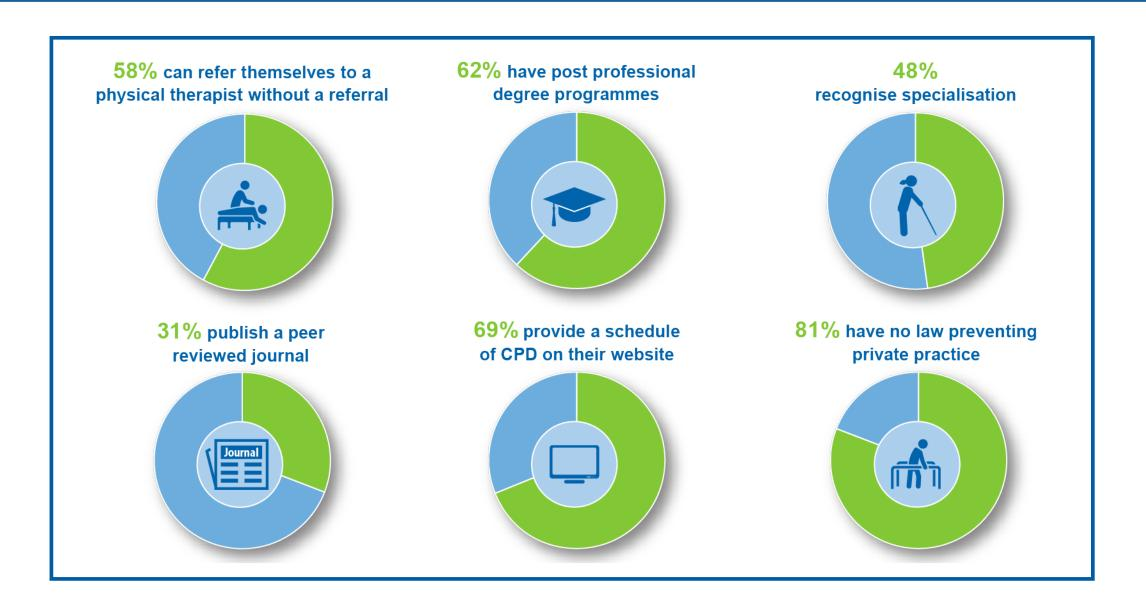


DO PHYSICAL THERAPISTS NEED TO BE A MEMBER OF YOUR ORGANISATION TO PRACTICE IN YOUR COUNTRY?



GLOBAL | A PICTURE OF THE PROFESSION





GLOBAL | RESPONSES TO SURVEY



WCPT MEMBER ORGANISATIONS FROM THE FOLLOWING COUNTRIES RESPONDED:

Africa	Region	Asia Western	Pacific Region	Europea	an Region	North America Caribbean Region	South America Region
Benin	Swaziland	Afghanistan	Philippines	Albania	Kosovo	Barbados	Argentina
Cameroon	Tanzania	Australia	Saudi Arabia	Austria	Latvia	Bermuda	Bolivia
Congo (Democratic Republic)	Togo	Bangladesh	Singapore	Belgium	Lebanon	Canada	Brazil
Ethiopia	Uganda	Bhutan	Taiwan	Bosnia and Herzegovina	Liechtenstein	Guyana	Chile
Ghana	Zambia	Cambodia	United Arab Emirates	Bulgaria	Lithuania	Haiti	Colombia
Ivory Coast	Zimbabwe	Fiji		Cyprus	Luxembourg	Jamaica	Costa Rica
Kenya		Hong Kong		Czech Republic	Malta	Panama	Ecuador
Madagascar		Indonesia		Denmark	Montenegro	Puerto Rico	Mexico
Malawi		Japan		Finland	Netherlands	St Lucia	Peru
Mali		Korea (South)		Georgia	Norway	Suriname	Uruguay
Mauritius		Kuwait		Germany	Poland	Trinidad and Tobago	
Namibia		Macau		Greece	Portugal	United States	
Niger		Malaysia		Hungary	Slovenia		
Nigeria		Mongolia		Iceland	Spain		
Rwanda		Myanmar		Ireland	Sweden		
Senegal		Nepal		Israel	Switzerland		
South Africa		New Zealand		Italy	Ukraine		
Sudan		Papua New Guinea		Jordan	United Kingdom		

STAY IN TOUCH





Find out more about physical therapy around the world:

Global profiles



Follow WCPT on social media @WCPT1951



www.wcpt.org

DISCLAIMER

- The data in this report is based on responses to annual surveys sent to WCPT's member organisations.
- In 2019 the annual survey was sent to 120 member organisations and 105 responded. The census date was 30 June 2019.
- Some data in this report has been collated from other sources available to WCPT.
- If you have any questions or concerns, or want to make changes to your country's data, please contact countryprofile@wcpt.org.