

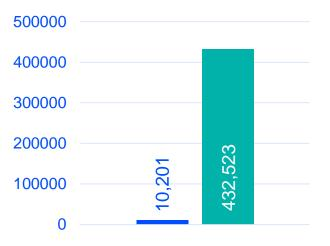
2020

# ANNUAL MEMBERSHIP CENSUS





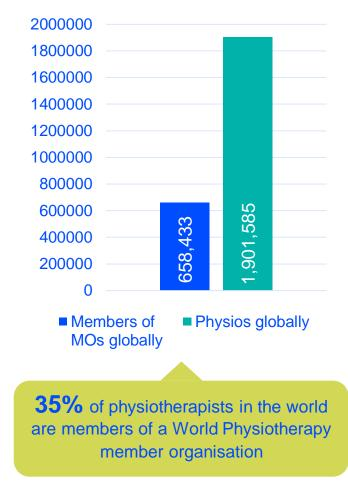
#### Physiotherapists in the South America region of World Physiotherapy



Members in MOs Number of physios in the region in the region

**2%** of physiotherapists in the region are members of a World Physiotherapy member organisation

#### Physiotherapists in the world

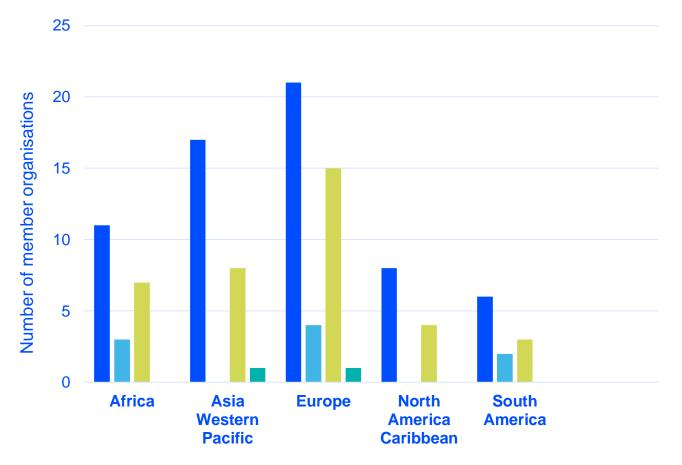


The data in this page includes data from all of World Physiotherapy's 122 member organisations. Some data has also been collated from other sources available to World Physiotherapy.

#### SOUTH AMERICA | MEMBERSHIP CHANGE



Number of new member organisations and member organisations which have increased, decreased or kept the same membership in each World Physiotherapy region





In your region **55%** of member organisations have **increased their membership** 

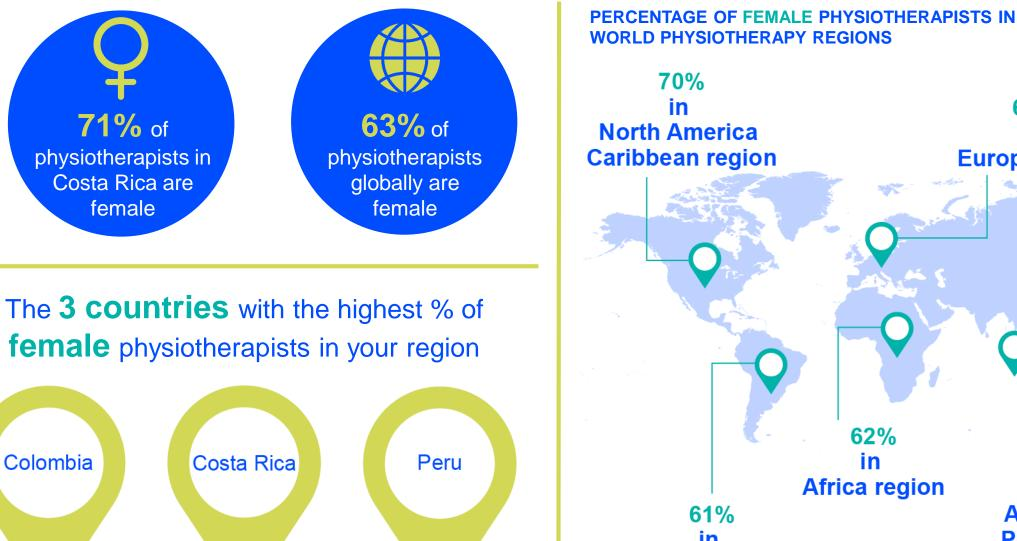


Total membership of the South America region has decreased by 494 individual members

<sup>■</sup> Increase ■ Same ■ Decrease ■ New MO

### **COSTA RICA GENDER**

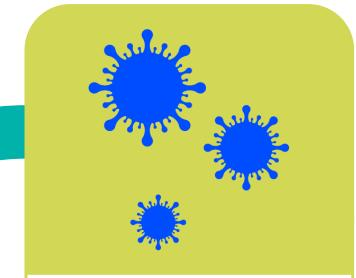




WORLD PHYSIOTHERAPY REGIONS 67% **North America** in **Caribbean region Europe region 62%** in 54% Africa region in Asia Western 61% **Pacific region** in **South America region** 

### SOUTH AMERICA COVID-19 PANDEMIC IN YOUR REGION





# **64%**

of member organisations in the South America region have carried out **advocacy** on behalf of their members during the COVID-19 pandemic



100%

of countries/territories in the region had to **stop clinical practice** at some point during the pandemic



# **64%**

of countries in the South America region reported challenges for physiotherapists accessing PPE



What actions did member organisations in your region take to support their members during the COVID-19 pandemic?





**10** member organisations offered COVID-19 specific online education or training

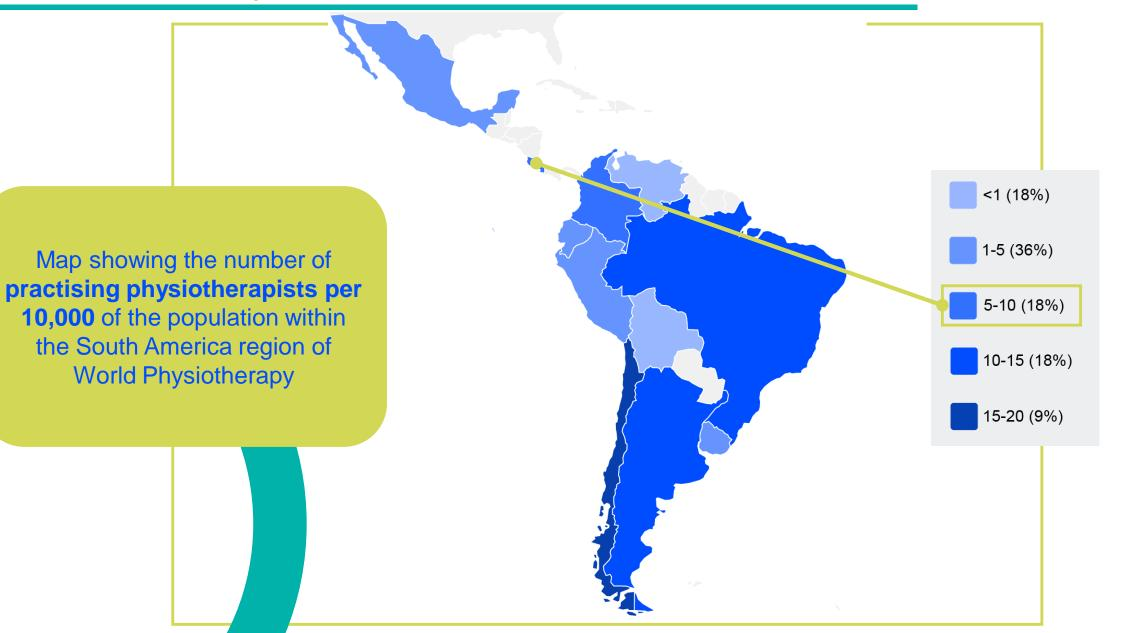
member organisations facilitated access to personal protective equipment for physiotherapists **3** member organisations arranged other support for their members 45% of national conferences in the South America region were cancelled or postponed due to the COVID-19 pandemic

#### 18%

of countries in the South America region had to cancel or postpone continuous professional development (CPD) activities due to the COVID-19 pandemic

#### SOUTH AMERICA IN YOUR REGION

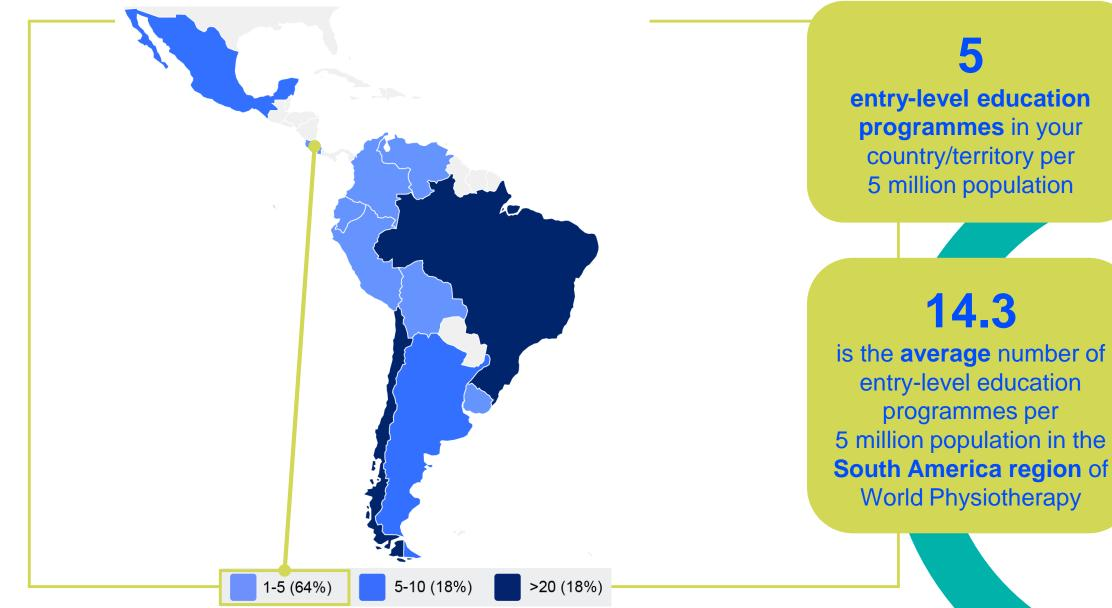




### SOUTH AMERICA ENTRY-LEVEL PROGRAMMES



#### NUMBER OF ENTRY LEVEL EDUCATION PROGRAMMES PER 5,000,000 POPULATION



### SOUTH AMERICA PRACTICE IN YOUR REGION



#### ARE PHYSIOTHERAPISTS PERMITTED TO PROVIDE TELEHEALTH SERVICES?

### 91%

of respondents reported that physiotherapists in your region are permitted to provide **telehealth services** in the workforce.

In your country/territory physiotherapists are permitted to provide telehealth services.

#### CAN PHYSIOTHERAPISTS IN YOUR COUNTRY/TERRITORY TREAT PEOPLE WITHOUT A REFERRAL FROM A MEDICAL DOCTOR?



No (9%)

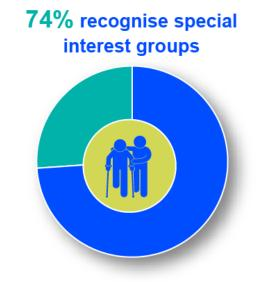
Yes (27%)

Private only (45%)

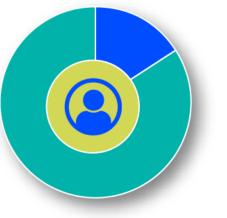
9

#### GLOBAL A PICTURE OF THE PROFESSION





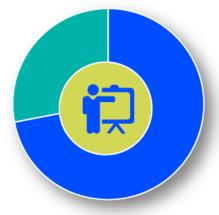
16% of countries a physiotherapist has to be a member of our MO to practice



79% provide CPD for their members



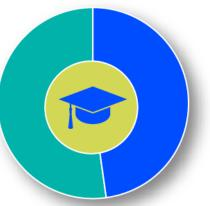
71% have postgraduate education



58% have support personnel to work with physiotherapists



48% have access to PhD programmes





#### WORLD PHYSIOTHERAPY MEMBER ORGANISATIONS FROM THE FOLLOWING COUNTRIES RESPONDED:

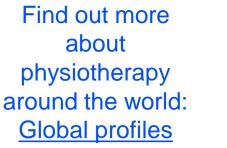
Africa Region	Asia Western Pacific Region		European Region		North America Caribbean Region	South America Region
Benin	Afghanistan	Singapore	Albania	Latvia	Bahamas	Argentina
Cameroon	Australia	Sri Lanka	Austria	Lebanon	Barbados	Bolivia
Congo (Democratic Republic)	Bangladesh	Taiwan	Belgium	Liechtenstein	Bermuda	Brazil
Ethiopia	Bhutan	Thailand	Bosnia and Herzegovina	Lithuania	Canada	Chile
Eswatini	Cambodia	United Arab Emirates	Bulgaria	Luxembourg	Guyana	Colombia
Ghana	Fiji		Cyprus	Malta	Haiti	Costa Rica
Ivory Coast	Hong Kong		Czech Republic	Montenegro	Jamaica	Ecuador
Kenya	India		Denmark	Netherlands	Panama	Mexico
Madagascar	Indonesia		Estonia	Norway	St Lucia	Peru
Malawi	Japan		France	Poland	Suriname	Uruguay
Mali	Korea (South)		Finland	Portugal	Trinidad and Tobago	Venezuela
Morocco	Kuwait		Georgia	Romania	United States	
Namibia	Macau		Germany	Slovakia		
Niger	Malaysia		Greece	Slovenia		
Nigeria	Mongolia		Hungary	Spain		
Rwanda	Myanmar		Iceland	Sweden		
Senegal	Nepal		Ireland	Switzerland		
South Africa	New Zealand		Israel	Turkey		
Тодо	Papua New Guinea		Italy	Ukraine		
Uganda	Philippines		Jordan	United Kingdom		
Zimbabwe	Saudi Arabia		Kosovo			

The survey was sent to World Physiotherapy's 122 member organisations, of which 111 responded, representing a 91% response rate.









Follow World Physiotherapy on social media @WorldPhysio1951

Discover World Physiotherapy's new website: www.world.physio

#### DISCLAIMER

- The data in this report is based on responses to annual surveys sent to World Physiotherapy's member organisations.
- In 2020 the annual survey was sent to 122 member organisations and 111 responded. The census date was 30 June 2020.
- Some data in this report has been collated from other sources available to World Physiotherapy.
- If you have any questions or concerns, or want to make changes to your country's data, please contact membershipcensus@world.physio.