

TRINIDAD AND TOBAGO

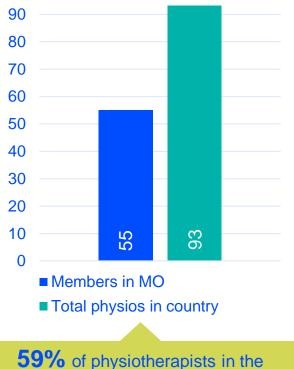
2020

ANNUAL MEMBERSHIP CENSUS

TRINIDAD AND TOBAGO PHYSIOTHERAPIST NUMBERS

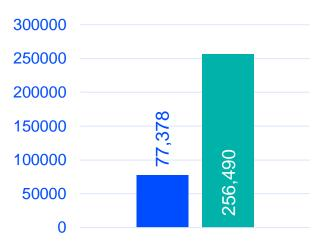


Physiotherapists in the country/territory



Country/territory are members of the Physiotherapy Association of Trinidad and Tobago

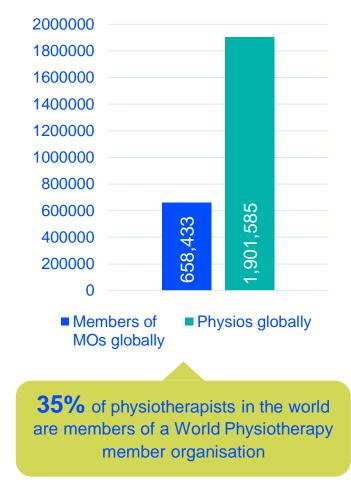
Physiotherapists in the North America Caribbean region of World Physiotherapy



Members in MOs Number of physios in the region in the region

30% of physiotherapists in the region are members of a World Physiotherapy member organisation

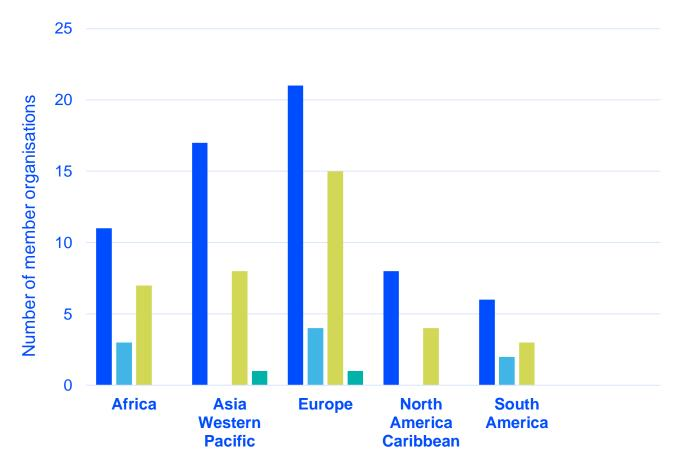
Physiotherapists in the world



The data in this page includes data from all of World Physiotherapy's 122 member organisations. Some data has also been collated from other sources available to World Physiotherapy.



Number of new member organisations and member organisations which have increased, decreased or kept the same membership in each World Physiotherapy region





In your region 67% of member organisations have increased their membership

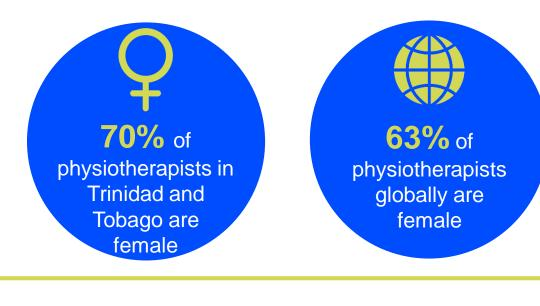


Total membership of the North America Caribbean region has **decreased by 4,096 individual members**

[■] Increase ■ Same ■ Decrease ■ New MO

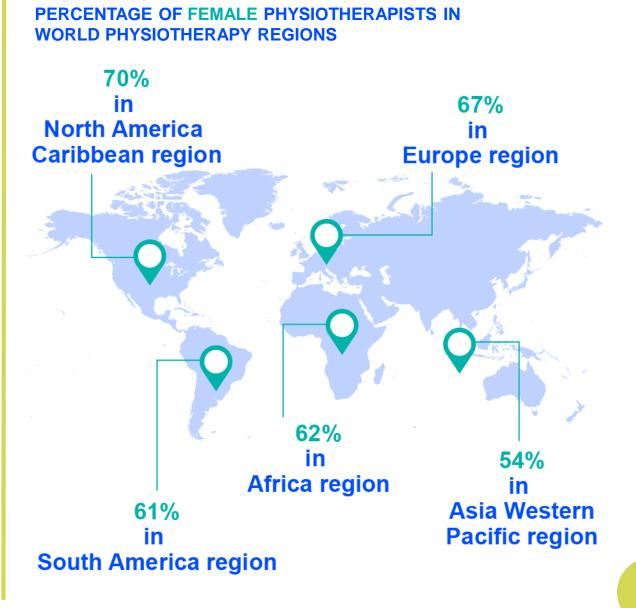
TRINIDAD AND TOBAGO GENDER





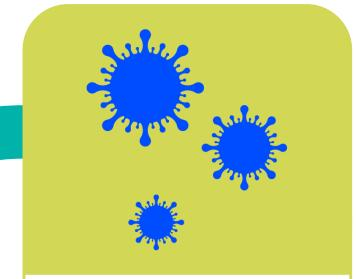
The **3 countries** with the highest % of **female** physiotherapists in your region





NAC COVID-19 PANDEMIC IN YOUR REGION






75%

of member organisations in the North America Caribbean region have carried out **advocacy** on behalf of their members during the COVID-19 pandemic



100%

of countries/territories in the region had to **stop clinical practice** at some point during the pandemic



50% of countries in the North America Caribbean region reported challenges for physiotherapists **accessing PPE**



What actions did member organisations in your region take to support their members during the COVID-19 pandemic?







10 member organisations offered COVID-19 specific online education or training

member organisations facilitated access to personal protective equipment for physiotherapists member organisations arranged **other support** for their members 17% of national conferences in the North America Caribbean region were cancelled or postponed due to the COVID-19 pandemic

33%

of countries in the North America Caribbean region had to cancel or postpone continuous professional development (CPD) activities due to the COVID-19 pandemic

NAC IN YOUR REGION



<1 (33%)

1-5 (42%)

5-10 (25%)

Map showing the number of practising physiotherapists per 10,000 of the population within the North America Caribbean region of World Physiotherapy

NAC ENTRY-LEVEL PROGRAMMES



NUMBER OF ENTRY LEVEL EDUCATION PROGRAMMES PER 5,000,000 POPULATION



NAC PRACTICE IN YOUR REGION

Yes (92%)

No (8%)



ARE PHYSIOTHERAPISTS PERMITTED TO PROVIDE TELEHEALTH SERVICES?

92% of respondents reported that physiotherapists in your region are permitted

to provide telehealth services in the workforce.

In your country/territory physiotherapists are permitted to provide telehealth services. CAN PHYSIOTHERAPISTS IN YOUR COUNTRY/TERRITORY TREAT PEOPLE WITHOUT A REFERRAL FROM A MEDICAL DOCTOR?

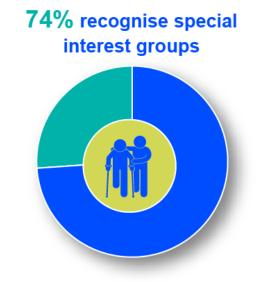
25% of respondents in your region reported full direct access to physiotherapy services. In your country/territory direct access is only permitted for private practice.

Yes (25%)

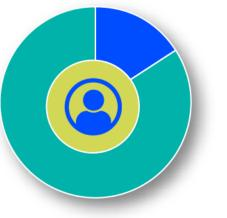
Private only (25%)

GLOBAL A PICTURE OF THE PROFESSION





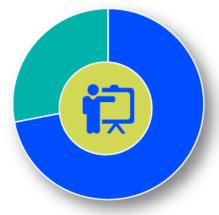
16% of countries a physiotherapist has to be a member of our MO to practice



79% provide CPD for their members



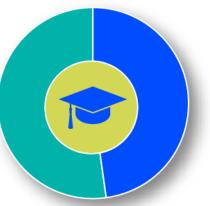
71% have postgraduate education



58% have support personnel to work with physiotherapists



48% have access to PhD programmes





WORLD PHYSIOTHERAPY MEMBER ORGANISATIONS FROM THE FOLLOWING COUNTRIES RESPONDED:

Africa Region	Asia Western Pacific Region		European Region		North America Caribbean Region	South America Region
Benin	Afghanistan	Singapore	Albania	Latvia	Bahamas	Argentina
Cameroon	Australia	Sri Lanka	Austria	Lebanon	Barbados	Bolivia
Congo (Democratic Republic)	Bangladesh	Taiwan	Belgium	Liechtenstein	Bermuda	Brazil
Ethiopia	Bhutan	Thailand	Bosnia and Herzegovina	Lithuania	Canada	Chile
Eswatini	Cambodia	United Arab Emirates	Bulgaria	Luxembourg	Guyana	Colombia
Ghana	Fiji		Cyprus	Malta	Haiti	Costa Rica
Ivory Coast	Hong Kong		Czech Republic	Montenegro	Jamaica	Ecuador
Kenya	India		Denmark	Netherlands	Panama	Mexico
Madagascar	Indonesia		Estonia	Norway	St Lucia	Peru
Malawi	Japan		France	Poland	Suriname	Uruguay
Mali	Korea (South)		Finland	Portugal	Trinidad and Tobago	Venezuela
Morocco	Kuwait		Georgia	Romania	United States	
Namibia	Macau		Germany	Slovakia		
Niger	Malaysia		Greece	Slovenia		
Nigeria	Mongolia		Hungary	Spain		
Rwanda	Myanmar		Iceland	Sweden		
Senegal	Nepal		Ireland	Switzerland		
South Africa	New Zealand		Israel	Turkey		
Тодо	Papua New Guinea		Italy	Ukraine		
Uganda	Philippines		Jordan	United Kingdom		
Zimbabwe	Saudi Arabia		Kosovo			

The survey was sent to World Physiotherapy's 122 member organisations, of which 111 responded, representing a 91% response rate.







Find out more about physiotherapy around the world: @WorldPhysio1951 <u>Global profiles</u>



Discover World Physiotherapy's new website: www.world.physio

DISCLAIMER

- · The data in this report is based on responses to annual surveys sent to World Physiotherapy's member organisations.
- In 2020 the annual survey was sent to 122 member organisations and 111 responded. The census date was 30 June 2020.
- Some data in this report has been collated from other sources available to World Physiotherapy.
- · If you have any questions or concerns, or want to make changes to your country's data, please contact membershipcensus@world.physio.