

# World Physiotherapy

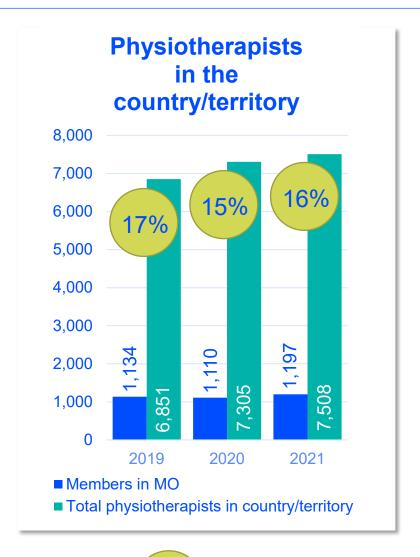
**TAIWAN** 

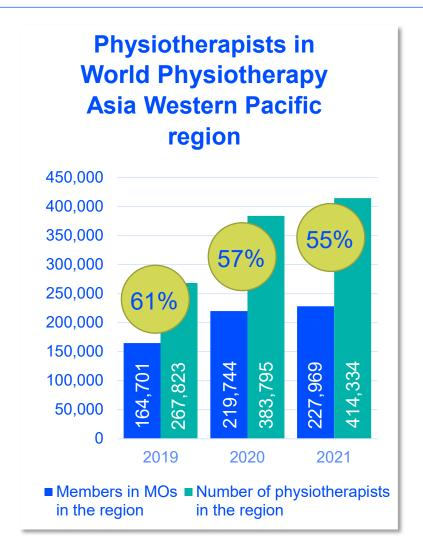
ANNUAL MEMBERSHIP CENSUS

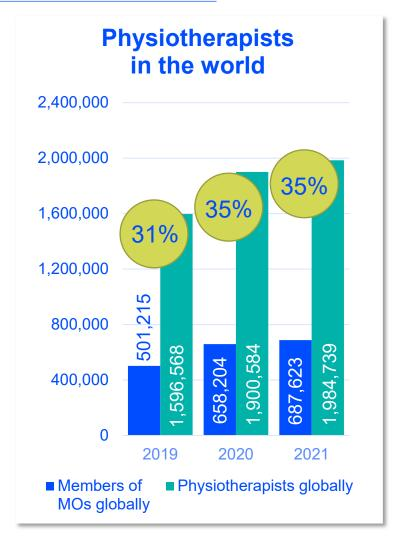
2021

# TAIWAN PHYSIOTHERAPIST NUMBERS







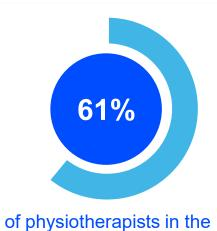


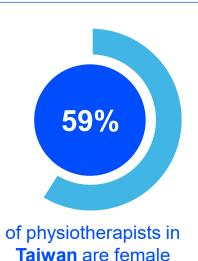
%

percentage of physiotherapists that are members of a World Physiotherapy member organisation

# TAIWAN GENDER









organisations in the Asia

**Western Pacific region** 


are female

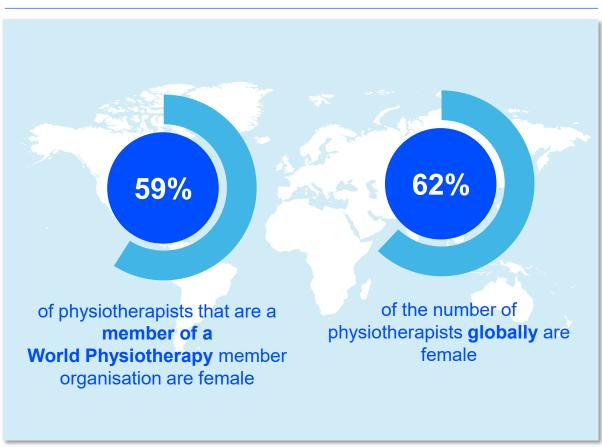
**Taiwan Physical Therapy** 

**Association** are female





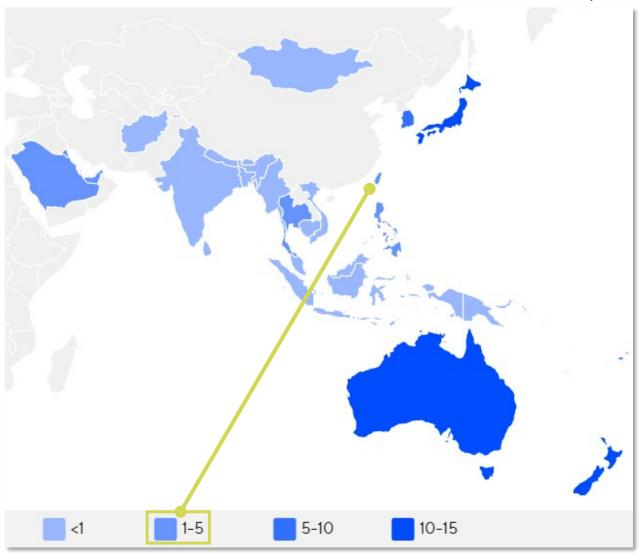


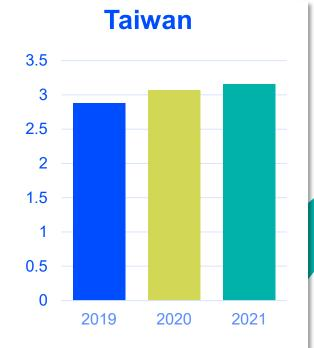


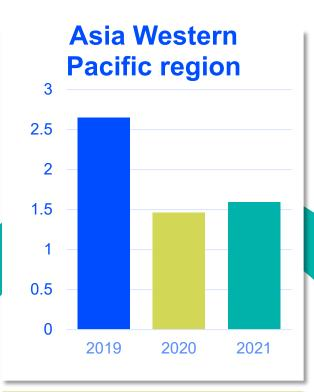
# TAIWAN PRACTISING PHYSIOTHERAPISTS



### **NUMBER OF PRACTISING PHYSIOTHERAPISTS PER 10,000 POPULATION**







**3.16**practising physiotherapists per 10,000 population in your country/territory in 2021

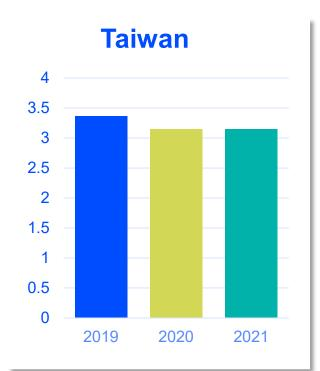
1.59

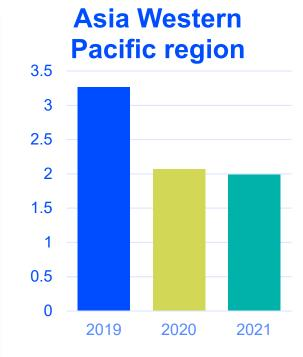
is the average number of practising physiotherapists per 10,000 population in the World Physiotherapy Asia
Western Pacific region in 2021

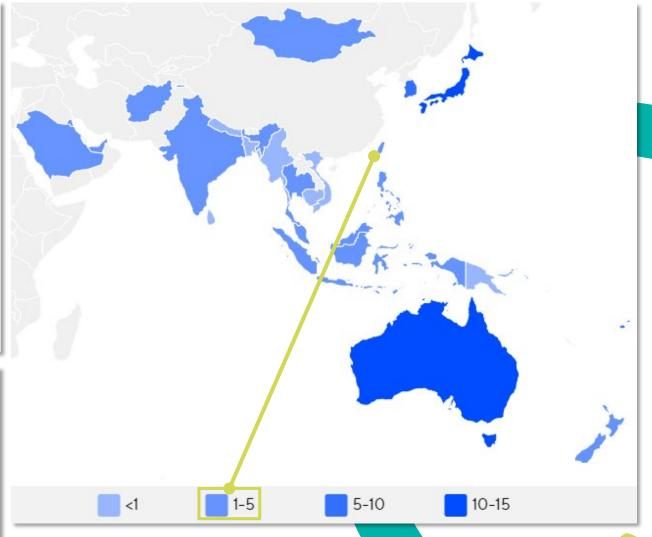
# TAIWAN ENTRY LEVEL EDUCATION PROGRAMMES



### **NUMBER OF ENTRY LEVEL EDUCATION PROGRAMMES PER 5,000,000 POPULATION**







3.15

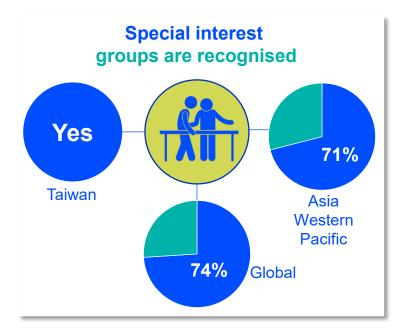
entry level educationprogrammes in yourcountry/territory per5 million population in 2021


1.99

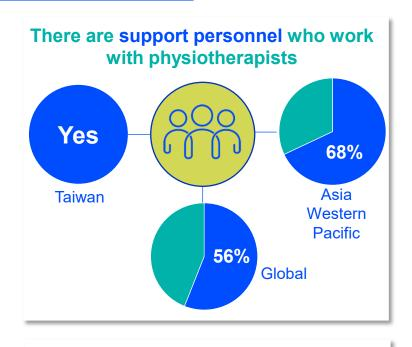
is the average number of entry level education programmes per 5 million population in the World Physiotherapy Asia Western Pacific region in 2021

# TAIWAN PHYSIOTHERAPY PRACTICE

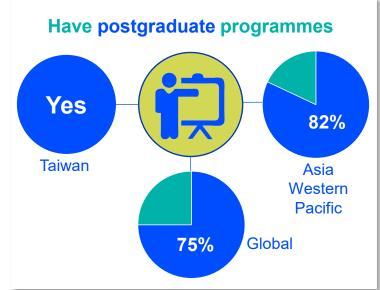


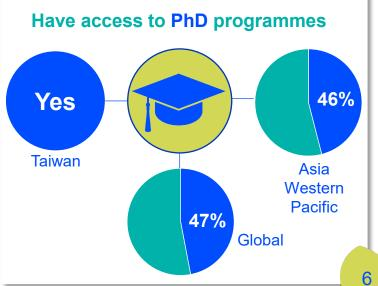












# **GLOBAL RESPONSE TO SURVEY**



| Africa region               |          | Asia Western        | Asia Western Pacific region |                           | Europe region  |                        | South America<br>region |
|-----------------------------|----------|---------------------|-----------------------------|---------------------------|----------------|------------------------|-------------------------|
| Benin                       | Uganda   | Afghanistan         | Saudi Arabia                | Albania                   | Kosovo         | Bahamas                | Argentina               |
| Cameroon                    | Zambia   | Australia           | Singapore                   | Austria                   | Latvia         | Barbados               | Brazil                  |
| Congo (Democratic Republic) | Zimbabwe | Bahrain             | Sri Lanka                   | Belgium                   | Lebanon        | Bermuda                | Chile                   |
| Eswatini                    |          | Bangladesh          | Taiwan                      | Bosnia and<br>Herzegovina | Lithuania      | Canada                 | Colombia                |
| Ethiopia                    |          | Bhutan              | Thailand                    | Bulgaria                  | Luxembourg     | Curaçao                | Costa Rica              |
| Ghana                       |          | Cambodia            | United Arab<br>Emirates     | Croatia                   | Malta          | Dominican<br>Republic  | Ecuador                 |
| Ivory Coast                 |          | Fiji                | Vietnam                     | Cyprus                    | Netherlands    | Guyana                 | Mexico                  |
| Kenya                       |          | Hong Kong           |                             | Czech Republic            | Norway         | Haiti                  | Peru                    |
| Madagascar                  |          | India               |                             | Denmark                   | Palestine      | Jamaica                | Uruguay                 |
| Malawi                      |          | Indonesia           |                             | Estonia                   | Poland         | Panama                 |                         |
| Mali                        |          | Japan               |                             | Finland                   | Portugal       | Puerto Rico            |                         |
| Mauritius                   |          | Korea (Republic of) |                             | France                    | Romania        | St Lucia               |                         |
| Morocco                     |          | Kuwait              |                             | Georgia                   | Slovakia       | Suriname               |                         |
| Namibia                     |          | Macau               |                             | Germany                   | Slovenia       | Trinidad and<br>Tobago |                         |
| Niger                       |          | Malaysia            |                             | Greece                    | Spain          | United States          |                         |
| Nigeria                     |          | Mongolia            |                             | Hungary                   | Sweden         |                        |                         |
| Rwanda                      |          | Myanmar             |                             | Iceland                   | Switzerland    |                        |                         |
| Senegal                     |          | Nepal               |                             | Ireland                   | Syria          |                        |                         |
| South Africa                |          | New Zealand         |                             | Israel                    | Ukraine        |                        |                         |
| Tanzania                    |          | Papua New<br>Guinea |                             | Italy                     | United Kingdom |                        |                         |
| Togo                        |          | Philippines         |                             | Jordan                    |                |                        |                         |

Responses to the annual census were received from World Physiotherapy member organisations in these countries/ territories in 2021.

## **STAY IN TOUCH**





Find out more about physiotherapy around the world:

Global profiles



Follow
World Physiotherapy
on social media
@WorldPhysio1951



Discover
World Physiotherapy's
website:
www.world.physio

### DISCLAIMER

- The data in this report is based on responses to the annual membership census sent to World Physiotherapy's member organisations.
- In 2021 the annual membership census was sent to 125 member organisations, of which 117 responded, representing a 94% response rate. The census date was 30 June 2021.
- Some data in this report has been collated from other sources available to World Physiotherapy.
- If you have any questions or concerns, or want to make changes to your country's data, please contact <a href="mailto:membershipcensus@world.physio">membershipcensus@world.physio</a>.