
ANNUAL MEMBERSHIP CENSUS

2023





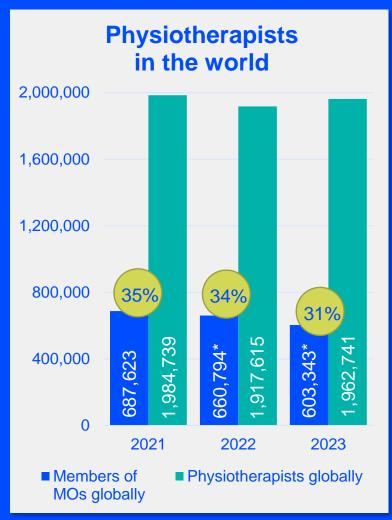
AUSTRIA

AUSTRIA PHYSIOTHERAPIST NUMBERS









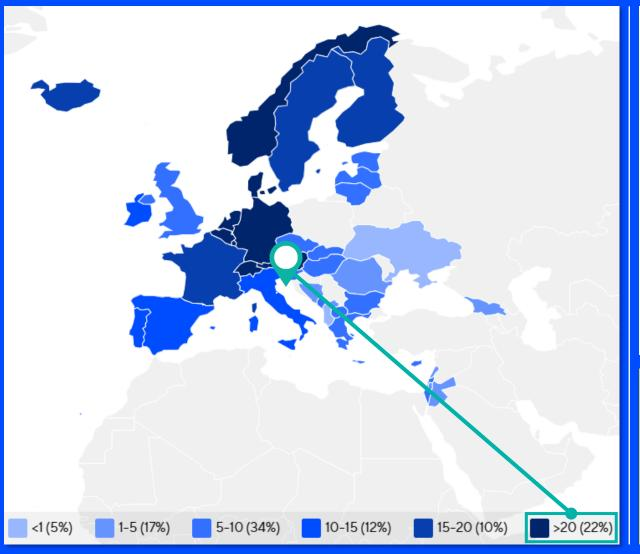


shows the percentage of physiotherapists that are members of a World Physiotherapy member organisation

AUSTRIA PRACTISING PHYSIOTHERAPISTS



NUMBER OF PRACTISING PHYSIOTHERAPISTS PER 10,000 POPULATION







20.18 practising physiotherapists per 10,000 population in Austria in 2023

13.5 is the average number of practising physiotherapists per

10,000 population in the World Physiotherapy **Europe region** in 2023

AUSTRIA GENDER



COUNTRY/TERRITORY

76%

of physiotherapists in the **Austrian Physiotherapy Association** are female

75%

of physiotherapists in **Austria** are female



EUROPE REGION

64%


of physiotherapists in **member organisations** in the **Europe region**are female

65%

of physiotherapists in the **Europe region** are female



GLOBALLY



58%

of the individual members of World Physiotherapy member organisations are female

63%

of the **global physiotherapy** workforce is female

AUSTRIA ENTRY LEVEL EDUCATION PROGRAMMES



NUMBER OF ENTRY LEVEL EDUCATION PROGRAMMES PER 5,000,000 POPULATION



4.98

entry level educationprogrammes in Austria per5 million population in 2023



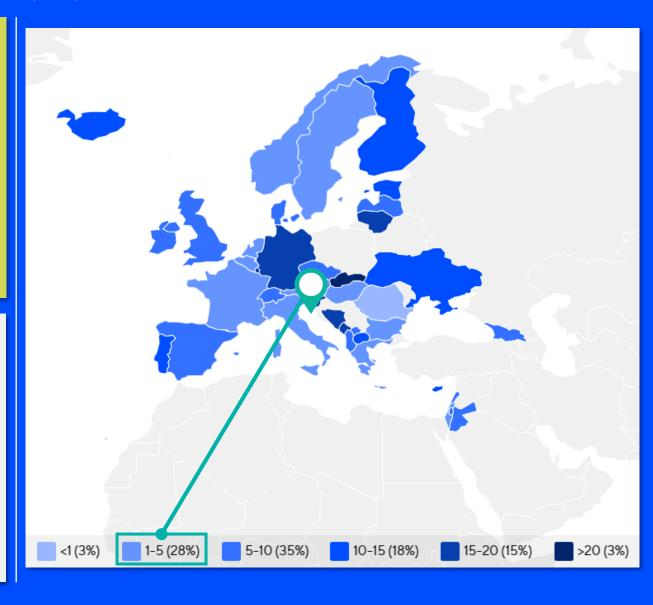
7.87

is the **average** number of entry level education programmes per 5 million population in the World Physiotherapy **Europe region** in 2023



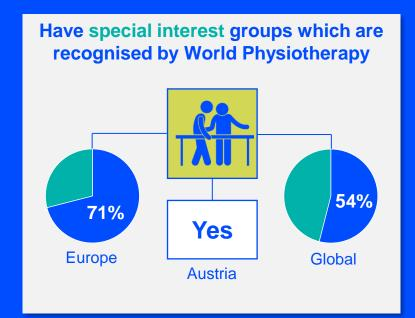
Bachelor's degree


is the minimum qualification required to practice in Austria

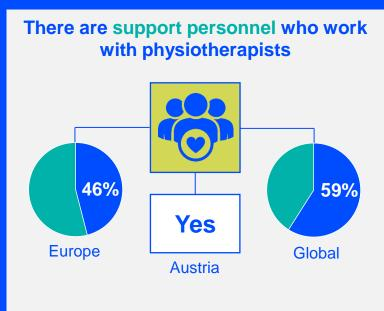


AUSTRIA PHYSIOTHERAPY PRACTICE

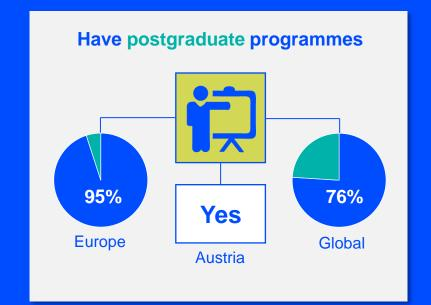


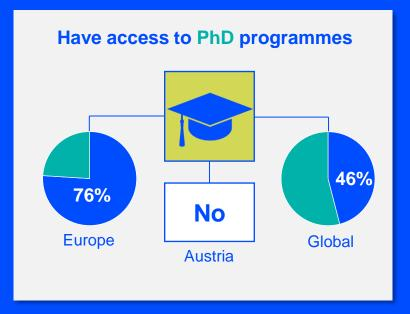












GLOBAL RESPONSE TO SURVEY

Papua New Guinea

Uganda



| OLOBAL INCOME TO CONTACT | | | | | | | |
|-----------------------------|----------|-----------------------------|-------------------------|---------------------------|-----------------|-----------------------------------|----------------------|
| Africa region | | Asia Western Pacific region | | Europe region | | North America Caribbean region | South America region |
| Angola | Zambia | Afghanistan | Philippines | Albania | Latvia | Bahamas | Argentina |
| Benin | Zimbabwe | Australia | Saudi Arabia | Austria | Lebanon | Barbados | Brazil |
| Cameroon | | Bangladesh | Singapore | Belgium | Liechtenstein | Bermuda | Chile |
| Congo (Democratic Republic) | | Bhutan | Sri Lanka | Bosnia and Herzegovina | Lithuania | Canada | Colombia |
| Eswatini | | Cambodia | Taiwan | Bulgaria | Luxembourg | Dominican Republic | Costa Rica |
| Ethiopia | | Fiji | Thailand | Cyprus | Malta | Guyana | Ecuador |
| Ghana | | Hong Kong | United Arab Emirates | Czech Republic | Montenegro | Haiti | Guatemala |
| Ivory Coast | | India | Vietnam | Denmark | Netherlands | Jamaica | Mexico |
| Kenya | | Indonesia | Yemen | Estonia | North Macedonia | Panama | Peru |
| Madagascar | | Japan | | Finland | Norway | Puerto Rico | Uruguay |
| Malawi | | Korea (Republic of) | | France | Palestine | St Lucia | Venezuela |
| Mauritius | | Kuwait | | Georgia | Portugal | Suriname | |
| Namibia | | Macau | | Germany | Romania | Trinidad and Tobago | Respo |
| Niger | | Malaysia | | Greece | Slovakia | United States | annual |
| Nigeria | | Mongolia | | Hungary | Slovenia | | census v fror |
| Rwanda | | Myanmar | | Iceland | Spain | | Phys |
| Sierra Leone | | Nepal | | Ireland | Sweden | | member |
| South Africa | | New Zealand | | Israel | Switzerland | | in these |
| Sudan | | Oman | | Italy | Ukraine | | territori |
| Togo | | Pakistan | | Jordan | United Kingdom | | |

Kosovo

Responses to the annual membership census were received from World Physiotherapy member organisations in these countries/territories in 2023.

STAY IN TOUCH





Find out more about physiotherapy around the world:

<u>Global profiles</u>



Follow
World Physiotherapy on
social media
@WorldPhysio1951



Discover
World Physiotherapy's
website:
www.world.physio

DISCLAIMER

- The data in this report is based on responses to the annual membership census (AMC) sent to World Physiotherapy's member organisations.
- The AMC was sent to 127 member organisations, of which 119 responded, representing a 93.7% response rate. In the Europe region 41 out of 44 member organisations submitted their AMC data, this represents a 93.2% engagement rate in the region. This is consistent with previous years' response rates and demonstrates strong engagement between World Physiotherapy and its member organisations. The census date was 30 June 2023.
- Some data in this report has been collated from other sources available to World Physiotherapy.
- If you have any questions or concerns, or want to make changes to your country's data, please contact membershipcensus@world.physio.