
# ANNUAL MEMBERSHIP CENSUS

2023





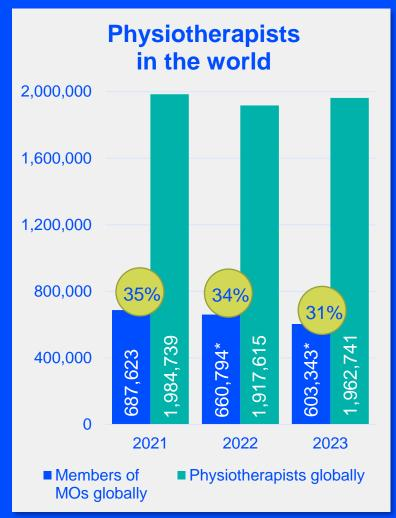
**FINLAND** 

## FINLAND PHYSIOTHERAPIST NUMBERS









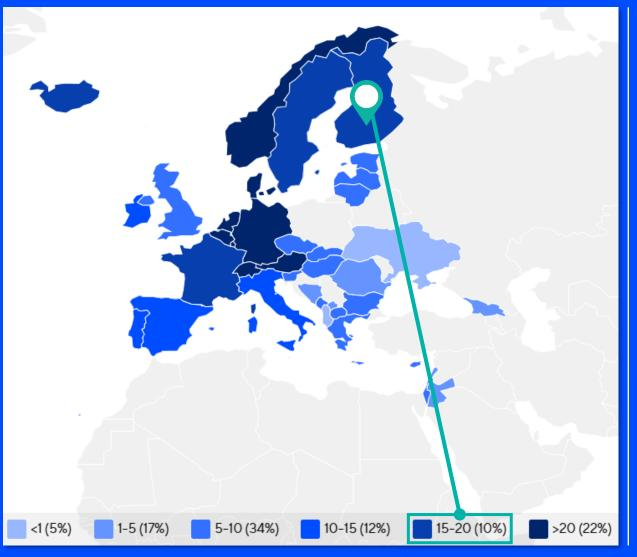


shows the percentage of physiotherapists that are members of a World Physiotherapy member organisation

## FINLAND PRACTISING PHYSIOTHERAPISTS



### NUMBER OF PRACTISING PHYSIOTHERAPISTS PER 10,000 POPULATION







17.59 practising physiotherapists per 10,000 population in Finland in 2023

**13.5** is the average number of practising physiotherapists per 10,000 population in the World

Physiotherapy **Europe region** in 2023

## FINLAND GENDER



### **COUNTRY/TERRITORY**

**78%** 

of physiotherapists in the **Finnish Association of Physiotherapists** are female

79%

of physiotherapists in **Finland** are female



#### **EUROPE REGION**

64%


of physiotherapists in **member organisations** in the **Europe region** are female


65%

of physiotherapists in the **Europe region** are female



#### **GLOBALLY**





58%

of the individual members of World Physiotherapy member organisations are female

63%

of the **global physiotherapy** workforce is female

## FINLAND ENTRY LEVEL EDUCATION PROGRAMMES



#### NUMBER OF ENTRY LEVEL EDUCATION PROGRAMMES PER 5,000,000 POPULATION



13.50

entry level educationprogrammes in Finland per5 million population in 2023



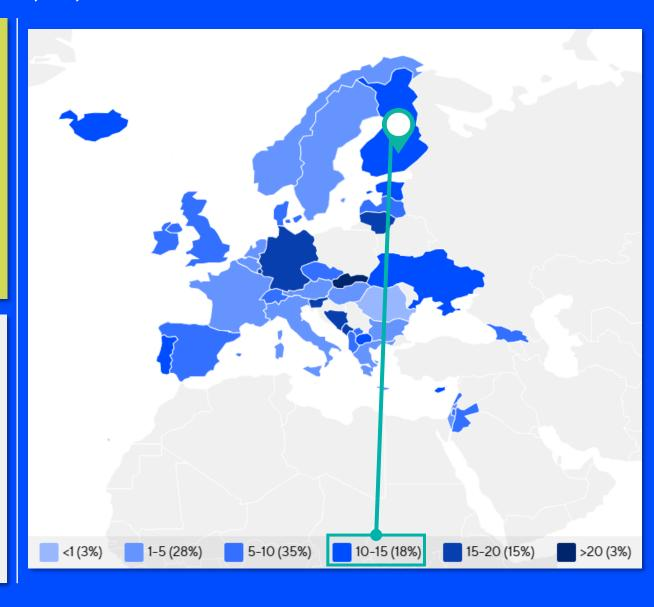
7.87

is the **average** number of entry level education programmes per 5 million population in the World Physiotherapy **Europe** region in 2023




## **Bachelor's degree**

is the minimum qualification required to practice in Finland

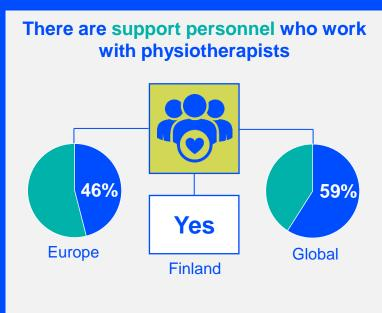


# FINLAND PHYSIOTHERAPY PRACTICE




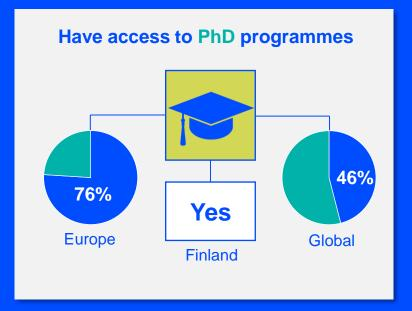












# GLOBAL RESPONSE TO SURVEY

Papua New Guinea

Uganda



OLOBAL INCOME TO CONTACT							
Africa region		Asia Western Pacific region		Europe region		North America Caribbean region	South America region
Angola	Zambia	Afghanistan	Philippines	Albania	Latvia	Bahamas	Argentina
Benin	Zimbabwe	Australia	Saudi Arabia	Austria	Lebanon	Barbados	Brazil
Cameroon		Bangladesh	Singapore	Belgium	Liechtenstein	Bermuda	Chile
Congo (Democratic Republic)		Bhutan	Sri Lanka	Bosnia and Herzegovina	Lithuania	Canada	Colombia
Eswatini		Cambodia	Taiwan	Bulgaria	Luxembourg	Dominican Republic	Costa Rica
Ethiopia		Fiji	Thailand	Cyprus	Malta	Guyana	Ecuador
Ghana		Hong Kong	United Arab Emirates	Czech Republic	Montenegro	Haiti	Guatemala
Ivory Coast		India	Vietnam	Denmark	Netherlands	Jamaica	Mexico
Kenya		Indonesia	Yemen	Estonia	North Macedonia	Panama	Peru
Madagascar		Japan		Finland	Norway	Puerto Rico	Uruguay
Malawi		Korea (Republic of)		France	Palestine	St Lucia	Venezuela
Mauritius		Kuwait		Georgia	Portugal	Suriname	
Namibia		Macau		Germany	Romania	Trinidad and Tobago	Respo
Niger		Malaysia		Greece	Slovakia	United States	annual
Nigeria		Mongolia		Hungary	Slovenia		census v fror
Rwanda		Myanmar		Iceland	Spain		Phys
Sierra Leone		Nepal		Ireland	Sweden		member
South Africa		New Zealand		Israel	Switzerland		in these
Sudan		Oman		Italy	Ukraine		territori
Togo		Pakistan		Jordan	United Kingdom		

Kosovo

Responses to the annual membership census were received from World Physiotherapy member organisations in these countries/territories in 2023.

## **STAY IN TOUCH**





Find out more about physiotherapy around the world:

<u>Global profiles</u>



Follow
World Physiotherapy on
social media
@WorldPhysio1951



Discover
World Physiotherapy's
website:
www.world.physio

#### DISCLAIMER

- The data in this report is based on responses to the annual membership census (AMC) sent to World Physiotherapy's member organisations.
- The AMC was sent to 127 member organisations, of which 119 responded, representing a 93.7% response rate. In the Europe region 41 out of 44 member organisations submitted their AMC data, this represents a 93.2% engagement rate in the region. This is consistent with previous years' response rates and demonstrates strong engagement between World Physiotherapy and its member organisations. The census date was 30 June 2023.
- Some data in this report has been collated from other sources available to World Physiotherapy.
- If you have any questions or concerns, or want to make changes to your country's data, please contact <a href="mailto:membershipcensus@world.physio">membershipcensus@world.physio</a>.