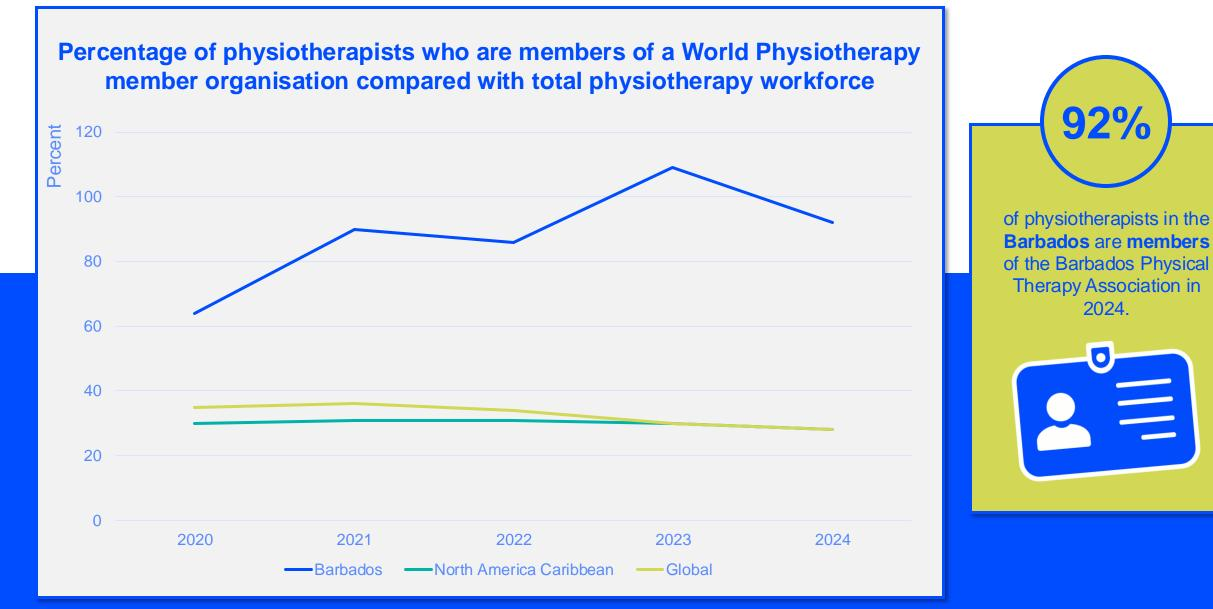
2024

ANNUAL MEMBERSHIP CENSUS

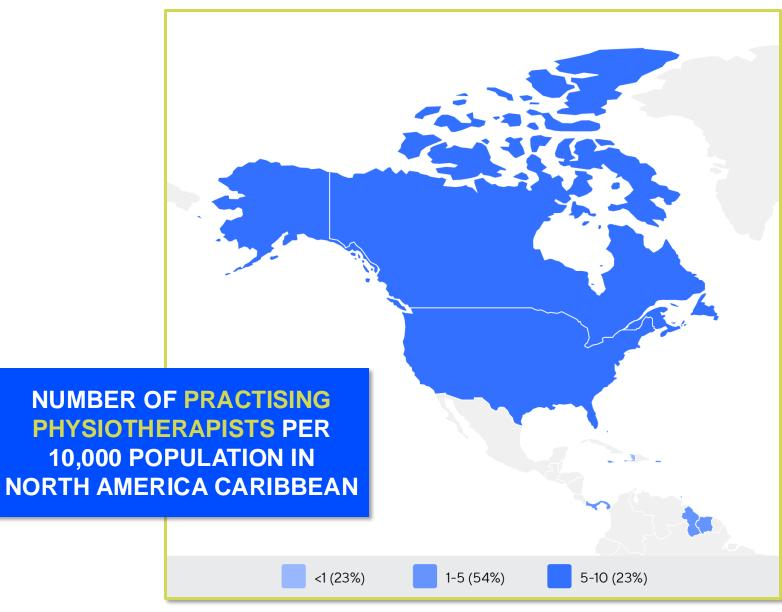
BARBADOS



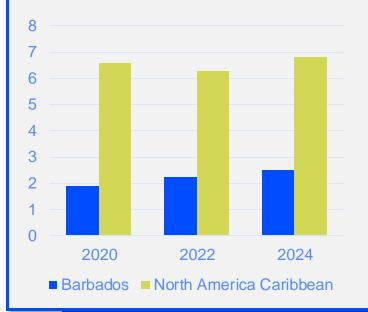
MEMBERSHIP AND PHYSIOTHERAPY WORKFORCE



MEMBERSHIP AND PHYSIOTHERAPY WORKFORCE

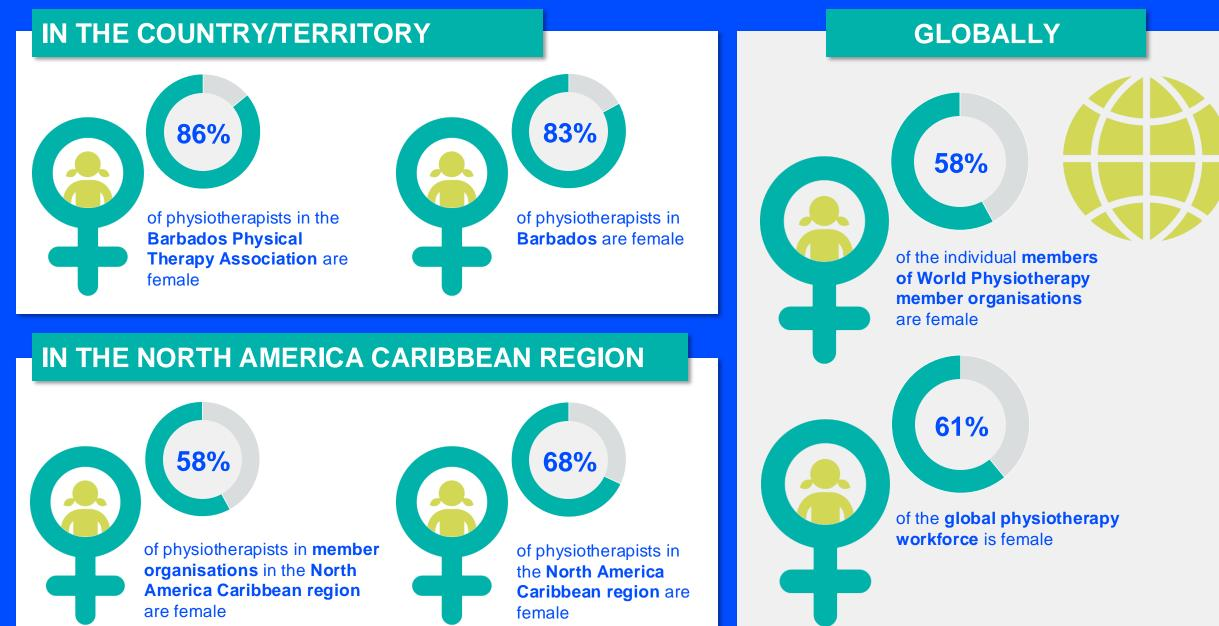


PHYSIOTHERAPISTS PER 10,000 POPULATION IN THE REGION



2.52 is the number of practising physiotherapists per 10,000 population in Barbados in 2024.

GENDER



ENTRY LEVEL EDUCATION PROGRAMMES



There are **no entry level** education programmes in Barbados



4.26

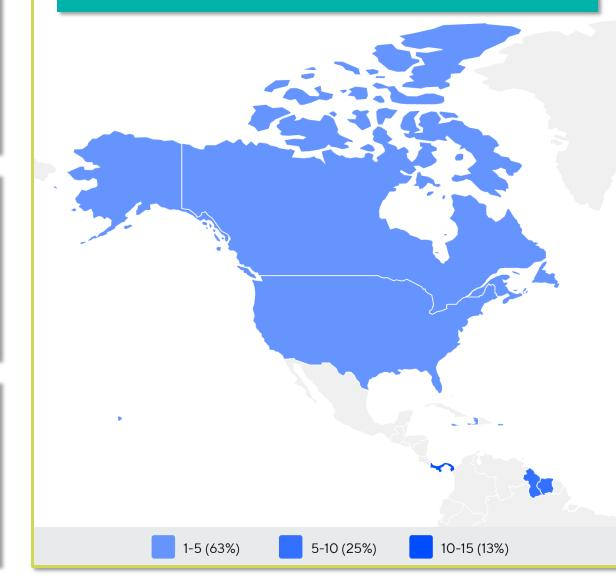
is the **average** number of entry level education programmes per 5 million population in the **North America Caribbean region** in 2024



Bachelor's degree

is the **minimum qualification** required to practice in **Barbados**

NUMBER OF ENTRY LEVEL EDUCATION PROGRAMMES PER 5,000,000 POPULATION



PHYSIOTHERAPY PRACTICE



Caribbean

Caribbean

Caribbean

World Physiotherapy 2024

RESPONSE TO SURVEY IN 2024

| Africa region | | Asia Western Pacific region | | Europe region | | North America Caribbean region | South America region |
|--------------------------------|----------|-----------------------------|----------------------|---------------------------|----------------|-----------------------------------|---|
| Angola | Sudan | Afghanistan | Papua New Guinea | Austria | Lebanon | Bahamas | Argentina |
| Benin | Tanzania | Australia | Philippines | Belgium | Liechtenstein | Barbados | Brazil |
| Cameroon | Тодо | Bahrain | Saudi Arabia | Bosnia and Herzegovina | Lithuania | Bermuda | Chile |
| Congo (Democratic Republic) | Uganda | Bangladesh | Singapore | Bulgaria | Luxembourg | Canada | Colombia |
| Eswatini | Zambia | Bhutan | Sri Lanka | Croatia | Malta | Guyana | Costa Rica |
| Ethiopia | Zimbabwe | Cambodia | Taiwan | Cyprus | Netherlands | Haiti | Dominican Republic |
| Ghana | | Hong Kong | Thailand | Czech Republic | Norway | Jamaica | Ecuador |
| Ivory Coast | | India | United Arab Emirates | Denmark | Palestine | Panama | Guatemala |
| Kenya | | Indonesia | Vietnam | Estonia | Portugal | Puerto Rico | Mexico |
| Madagascar | | Japan | Yemen | Finland | Romania | St Lucia | Peru |
| Mali | | Korea (Republic of) | | France | Slovakia | Suriname | Uruguay |
| Mauritius | | Kuwait | | Germany | Slovenia | Trinidad and Tobago | Venezuela |
| Morocco | | Macau | | Greece | Spain | United States | |
| Namibia | | Malaysia | | Hungary | Sweden | | Responses to the annual membership census were receive from World Physiotherapy member organisation in these countries/ territories in 2024. |
| Niger | | Mongolia | | Iceland | Switzerland | | |
| Nigeria | | Myanmar | | Ireland | Syria | | |
| Rwanda | | Nepal | | Israel | Turkey | | |
| Senegal | | New Zealand | | Italy | Ukraine | | |
| Sierra Leone | | Oman | | Jordan | United Kingdom | | |
| South Africa | | Pakistan | | Kosovo | Lebanon | | |

STAY IN TOUCH





Find out more about physiotherapy around the world: <u>Global profiles</u>

Follow World Physiotherapy on social media @WorldPhysio1951



Discover World Physiotherapy's website: <u>www.world.physio</u>

DISCLAIMER

- The data in this report is based on responses to the annual membership census (AMC) sent to World Physiotherapy's member organisations.
- The AMC was sent to 125 member organisations, of which 120 responded, representing a 96% response rate. In the North America Caribbean region all 13 member organisations submitted their AMC data, representing a 100% engagement rate in the region. This is consistent with previous years' response rates and demonstrates strong engagement between World Physiotherapy and its member organisations. The census date was 30 June 2024.
- Some data in this report has been collated from other sources available to World Physiotherapy.
- If you have any questions or concerns, or want to make changes to the data for your country/territory, please contact <u>membershipcensus@world.physio</u>.