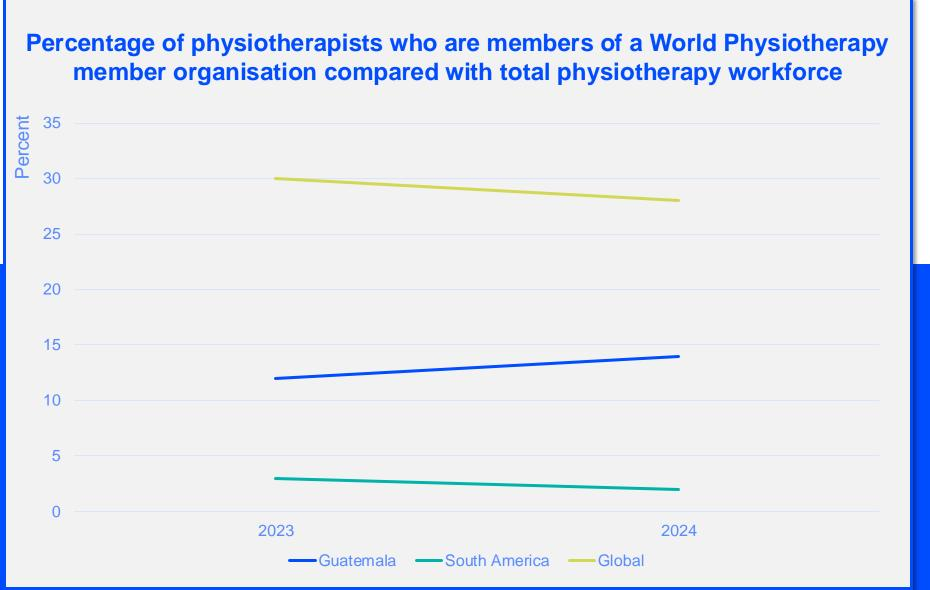
2024


ANNUAL MEMBERSHIP CENSUS

GUATEMALA



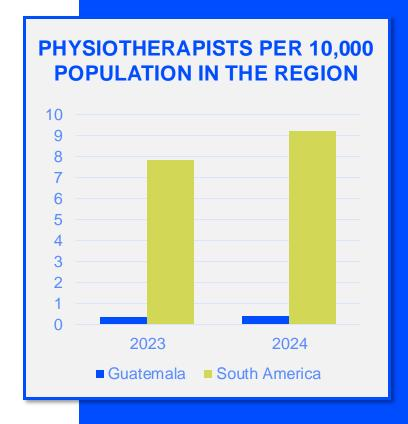
MEMBERSHIP AND PHYSIOTHERAPY WORKFORCE





MEMBERSHIP AND PHYSIOTHERAPY WORKFORCE





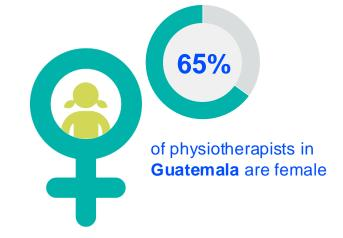


is the number of **practising physiotherapists** per 10,000 population in **Guatemala** in **2024**.

GENDER

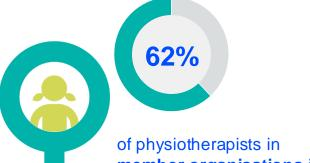
IN THE COUNTRY/TERRITORY



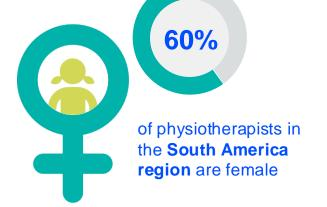


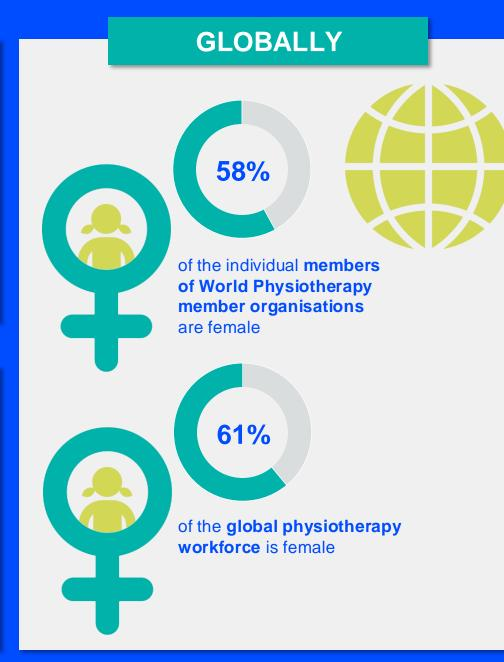
IN THE SOUTH AMERICA REGION

Fisioterapeutas are female



of physiotherapists in member organisations in the South America region are female





ENTRY LEVEL EDUCATION PROGRAMMES




1.42
entry level education
programmes in Guatemala per
5 million population in 2024



14.19

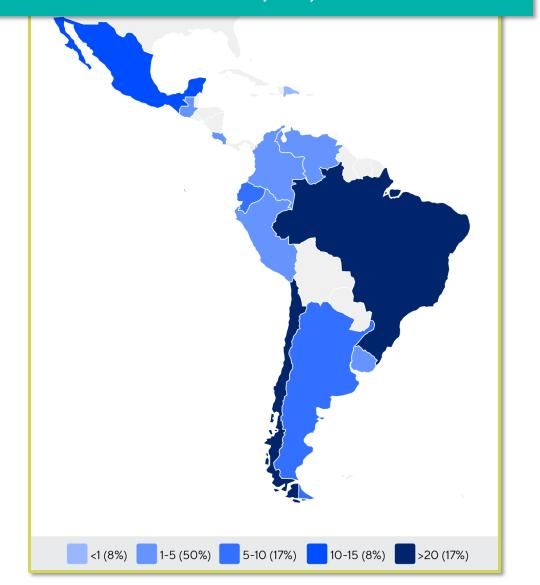
is the **average** number of entry level education programmes per 5 million population in the **South America region** in 2024



Bachelor's degree

is the **minimum qualification** required to practice in **Guatemala**

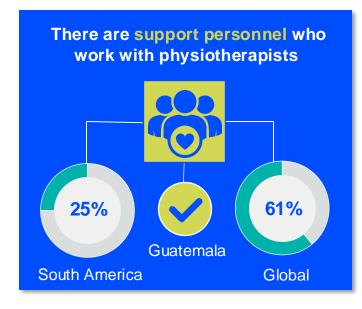
NUMBER OF ENTRY LEVEL EDUCATION PROGRAMMES PER 5,000,000 POPULATION




PHYSIOTHERAPY PRACTICE














RESPONSE TO SURVEY IN 2024

| Africa region | | Asia Western Pacific region | | Europe region | | North America Caribbean region | South America region |
|-----------------------------|----------|-----------------------------|----------------------|---------------------------|----------------|-----------------------------------|--|
| Angola | Sudan | Afghanistan | Papua New Guinea | Austria | Lebanon | Bahamas | Argentina |
| Benin | Tanzania | Australia | Philippines | Belgium | Liechtenstein | Barbados | Brazil |
| Cameroon | Togo | Bahrain | Saudi Arabia | Bosnia and Herzegovina | Lithuania | Bermuda | Chile |
| Congo (Democratic Republic) | Uganda | Bangladesh | Singapore | Bulgaria | Luxembourg | Canada | Colombia |
| Eswatini | Zambia | Bhutan | Sri Lanka | Croatia | Malta | Guyana | Costa Rica |
| Ethiopia | Zimbabwe | Cambodia | Taiwan | Cyprus | Netherlands | Haiti | Dominican Republic |
| Ghana | | Hong Kong | Thailand | Czech Republic | Norway | Jamaica | Ecuador |
| Ivory Coast | | India | United Arab Emirates | Denmark | Palestine | Panama | Guatemala |
| Kenya | | Indonesia | Vietnam | Estonia | Portugal | Puerto Rico | Mexico |
| Madagascar | | Japan | Yemen | Finland | Romania | St Lucia | Peru |
| Mali | | Korea (Republic of) | | France | Slovakia | Suriname | Uruguay |
| Mauritius | | Kuwait | | Germany | Slovenia | Trinidad and Tobago | Venezuela |
| Morocco | | Macau | | Greece | Spain | United States | |
| Namibia | | Malaysia | | Hungary | Sweden | | Responses to the annual membership census were received from World Physiotherapy member organisation in these countries/territories in 2024. |
| Niger | | Mongolia | | Iceland | Switzerland | | |
| Nigeria | | Myanmar | | Ireland | Syria | | |
| Rwanda | | Nepal | | Israel | Turkey | | |
| Senegal | | New Zealand | | Italy | Ukraine | | |
| Sierra Leone | | Oman | | Jordan | United Kingdom | | |
| South Africa | | Pakistan | | Kosovo | Lebanon | | |

STAY IN TOUCH



Find out more about physiotherapy around the world:

<u>Global profiles</u>



Follow
World Physiotherapy on
social media
@WorldPhysio1951



Discover
World Physiotherapy's
website:
www.world.physio

DISCLAIMER

- The data in this report is based on responses to the annual membership census (AMC) sent to World Physiotherapy's member organisations.
- The AMC was sent to 125 member organisations, of which 120 responded, representing a 96% response rate. In the South America region all 12 member organisations submitted their AMC data, representing a 100% engagement rate in the region. This is consistent with previous years' response rates and demonstrates strong engagement between World Physiotherapy and its member organisations. The census date was 30 June 2024.
- Some data in this report has been collated from other sources available to World Physiotherapy.
- If you have any questions or concerns, or want to make changes to the data for your country/territory, please contact membershipcensus@world.physio.